WORKING PAPER SERIES



Impressum (§ 5 TMG)

Herausgeber: Otto-von-Guericke-Universität Magdeburg Fakultät für Wirtschaftswissenschaft Der Dekan

Verantwortlich für diese Ausgabe:

Otto-von-Guericke-Universität Magdeburg Fakultät für Wirtschaftswissenschaft Postfach 4120 39016 Magdeburg Germany

http://www.fww.ovgu.de/femm

Bezug über den Herausgeber ISSN 1615-4274

A Hybrid Algorithm for the Vehicle Routing Problem with Pickup and Delivery and 3D Loading Constraints

Dirk Männel¹, Andreas Bortfeldt^{1*}

¹ Otto von Guericke University, Universitätsplatz 2, 39106 Magdeburg, Germany andreas.bortfeldt@ovgu.de, dirk.maennel@gmx.de

* Corresponding author, phone: 0049 391 6711842

Abstract

In this paper, we extend the classical Pickup and Delivery Problem (PDP) to an integrated routing and three-dimensional loading problem, called PDP with 3D loading constraints (3L-PDP). A set of routes of minimum total length has to be determined such that each request is transported from a loading site to the corresponding unloading site. In the 3L-PDP, each request is given as a set of 3D rectangular items (boxes) and the vehicle capacity is replaced by a 3D loading space. We investigate which constraints will ensure that no *re*loading effort will occur, i.e. that no box is moved after loading and before unloading. A spectrum of 3L-PDP variants is introduced with different characteristics in terms of reloading effort. We propose a hybrid algorithm for solving the 3L-PDP consisting of a routing and a packing procedure. The routing procedure modifies a well-known large neighborhood search for the 1D-PDP. A tree search heuristic is responsible for packing boxes. Computational experiments were carried out using 54 newly proposed 3L-PDP benchmark instances.

Key words: Transportation, vehicle routing, pickup and delivery, 3D loading constraints.

1 Introduction

Routing vehicles and loading them with goods represent two major challenges in transportation logistics. Routing and loading problems have to be tackled as integrated problems if companies are interested in optimizing both the routing of vehicles and the corresponding loading of goods. Gendreau et al. (2006) first formulated and solved an integrated routing and loading problem, namely the capacitated vehicle routing problem (CVRP) with three-dimensional (3D) loading constraints (3L-CVRP). Contrasting to the classical CVRP, customer demands are represented as sets of parallel epipeds (called boxes) and the scalar capacity of a vehicle is replaced by a 3D rectangular loading space. This essential modification allows for a more detailed modeling of mixed cargo transportation by vehicles. Several packing constraints, e.g. concerning stacking of goods, can only be considered if customer demands are viewed as sets of 3D items. To ensure that calculated routes can actually be implemented, a 3D modeling of cargo and loading spaces is indispensable (see Bortfeldt and Homberger, 2013). Thus it seems to be desirable to model and solve further types of vehicle routing problems (VRPs) as integrated routing and 3D loading problems (3L-VRP).

This task is tackled here for the classical Pickup and Delivery Problem (PDP). In the classical PDP, we are given a set of transportation requests that have to be served by a fleet of homogeneous vehicles with a uniform 1D capacity. Each request is characterized by a 1D demand that has to be transported from a *specific* loading site (pickup point) to a *specific* unloading site (delivery point). Since we have a single pickup point and single delivery point per request, the classical PDP belongs to the one-to-one VRPs with pickup and delivery. A set of routes, each starting and ending at the single depot, has to be constructed in such a way that (i) each request is served at only one route and its loading site is visited before its unloading site; (ii) the capacity of a used vehicle is never exceeded by the set of loaded goods; (iii) the length of each route does not exceed a given limit; (iv) the number of routes does not exceed the given number of vehicles, and (v) the transportation cost, given by the total travel distance, is minimized.

To extend the classical PDP to an integrated routing and 3D loading problem, called hereafter PDP with three-dimensional loading constraints (3L-PDP), the demands are taken as sets of 3D rectangular items and the vehicles are equipped by a 3D rectangular loading space. As usual for the 3L-CVRP, we want to have a problem formulation that rules out any *re*loading effort. That is, the boxes should not be moved *after* loading and *before* unloading. In the 3L-CVRP this is guaranteed by the so-called Last-In-First-Out (LIFO) condition. It turns out that this constraint is not sufficient to eliminate any reloading effort for the 3L-PDP. Therefore, additional constraints are introduced for this purpose. This leads to a spectrum of 3L-PDP variants that are afterwards defined more formally.

A hybrid algorithm for solving the 3L-PDP is proposed that is composed of the modified large neighborhood search (LNS) algorithm by Ropke and Pisinger (2006) for the 1D-PDP and the tree

search (TRS) algorithm for packing boxes by Bortfeldt (2012). The hybrid algorithm is tested by means of 54 newly introduced 3L-PDP benchmark instances with up to 100 requests.

The rest of the paper is organized as follows: Section 2 reviews the relevant literature. In Section 3 crucial features of the 3L-PDP are discussed and some variants of the 3L-PDP are formulated. Section 4 describes the hybrid algorithm, while in Section 5 numerical results of experiments are presented and analyzed. Conclusions are drawn and an outlook at further research is given in Section 6.

2 Related work

In our literature review, we will focus on recent work on the classical PDP with paired pickup and delivery points and on VRP with 3D loading constraints (3L-VRP). We refer the reader to Toth and Vigo (2014) for a comprehensive survey on vehicle routing.

2.1 Solution methods for the classical PDP

In pickup and delivery problems, goods or passengers are transported between customers or institutions. Following the classification schema by Parragh et al. (2008) the classical PDP is characterized by paired pickup and delivery points, i.e. each pickup point is generally associated with a special delivery point and vice versa. Moreover, the PDP deals with the transportation of goods; hence, no special constraints and objectives are involved concerning the (in)convenience of passengers as in dial-a-ride problems. A further distinction can be made with regard to the number of available vehicles and we will consider only the multi vehicle case, while the single vehicle case, representing an immediate extension of the Traveling Salesman Problem (TSP), is not considered here.

Mathematical models of the classical PDP or PDP with time windows (PDPTW) can be found, e.g. in Parragh et al. (2008) and in Toth and Vigo (2014). Recently published solution methods are surveyed in Berbeglia et al. (2007), Parragh et al. (2008) and Gendreau et al. (2008). The PDP is NP-hard, as it generalizes the TSP. Therefore, mainly classical heuristics and metaheuristics were proposed for solving the PDP. A representative sample of recent heuristics is listed in Table 1. For further details of the algorithms, the reader is referred to the references; some comments can be found in Parragh et al. (2008) and in Toth and Vigo (2014). For an introduction in metaheuristic approaches we refer to Gendreau and Potvin (2010).

Table 1: Sample of heuristics for the classical PDP.

Reference	Type of heuristic
Nanry and Barnes (2000)	Reactive tabu search
Li and Lim (2001)	Tabu embedded simulated annealing
Lim et al. (2002)	Squeeky wheel optimization
Pankratz (2005)	Grouping genetic algorithm
Lu and Dessouky (2006)	Construction heuristic
Bent and van Hentenryck (2006)	Hybrid algorithm: simulated annealing, large neighborhood search
Ropke and Pisinger (2006)	Adaptive large neighborhood search
Derigs and Döhmer (2008)	Indirect local search with greedy decoding
Nagata and Kobayashi (2010)	Guided ejection search

All solution methods listed in Table 1 are specified for the PDPTW, i.e. time windows are always considered. However, service times are only taken into account by Nanri and Barnes (2000), Li and Lim (2001) and by Ropke and Pisinger (2006). Almost all methods minimize the routing cost (total travel distance) and several methods do also minimize the number of routes. The multi depot case is only handled by Ropke and Pisinger (2006). Almost all methods of Table 1 assume that the vehicle fleet is homogeneous. The case of heterogeneous vehicles is dealt with by Xu et al. (2003) and by Ropke and Pisinger (2006). Most of the solution methods listed in Table 1 are evaluated by means of the benchmark instances proposed by Li and Lim (2001). Outstanding results especially for larger instances were achieved through the neighborhood search methods by Bent and van Hentenryck (2006) and by Ropke and Pisinger (2006), while the method of Li and Lim (2001) proved to be very successful for smaller instances.

An exact branch and cut algorithm for the PDPTW was proposed by Ropke et al. (2007), while Ropke and Cordeau (2009) specified a branch and cut and price algorithm. Baldacci et al. (2011) re-

cently presented an exact algorithm based on a set-partitioning-like integer formulation. These exact PDPTW algorithms are capable of solving PDPTW instances with up to 500 requests; nevertheless, the numerical results reveal that heuristic approaches remain indispensable for large PDP instances.

2.2 Solution methods for vehicle routing problems with 3D loading constraints

Iori and Martello (2010, 2013) and Pollaris et al. (2015) survey the state of the art in the field of integrated vehicle routing and loading problems. Generally, the literature is still limited and this applies in particular to VRP with 3D loading constraints.

The 3L-CVRP was introduced by Gendreau et al. (2006) with five additional packing constraints frequently occurring in freight transportation. These include a last-in-first-out (LIFO) loading constraint, a weight constraint, an orientation constraint, a support constraint, and a stacking constraint (see Section 2 for details). Gendreau et al. suggest a two-stage tabu search algorithm for solving the 3L-CVRP. The "outer" tabu search serves for planning the routes, while the "inner" tabu search solves a 3D strip packing problem in order to load a vehicle according to a given customer sequence. Tarantilis et al. (2009) propose a hybrid procedure combining the strategies tabu search and guided local search. They use a collection of plain packing heuristics. Fuellerer et al. (2010) develop an ant colony algorithm for routing that is integrated with fast but effective packing heuristics. Wang et al. (2010) design a two-phase tabu search algorithm for routing that cooperates with two constructive packing heuristics. This hybrid algorithm was further developed by Zhu et al. (2012). Wisniewski et al. (2011) propose a tabu search for routing and a randomized bottom left-based packing algorithm. Bortfeldt (2012) suggests a hybrid algorithm for the 3L-CVRP with a tabu search procedure for routing and a tree search algorithm for loading vehicles. Ruan et al. (2013) present a honey bee mating algorithm for routing that is combined with six loading heuristics. Lacomme et al. (2013) propose an effective hybrid procedure for the 3L-CVRP that, however, does not consider all 3D packing constraints introduced by Gendreau et al. (2006). Finally, Tao and Wang (2015) developed a tabu search procedure and hybridized it with an effective packing algorithm.

Moura and Oliveira (2009) specify the VRP with time windows and 3D loading constraints (3L-VRPTW) with two objectives and present two heuristic procedures for this problem. The number of vehicles is minimized with higher priority, whereas the total travel distance is minimized with lower priority. The authors do not consider the weight and the stacking constraint of the 3L-CVRP, while the other packing constraints (see above) are adopted. Another hybrid algorithm for solving the 3L-VRPTW was recently suggested by Bortfeldt and Homberger (2013). It consists of an evolutionary strategy and two tabu search procedures. Zachariadis et al. (2012) consider a 3L-VRP with time windows where boxes are stacked on pallets, which in turn are loaded in vehicles.

Two hybrid algorithms for the 3L-VRP with backhauls were proposed by Bortfeldt et al. (2015). Both algorithms include a neighbourhood search algorithm for routing and a tree search algorithm for packing boxes.

The PDP with 3D loading constraints was up to now only tackled by Bartók and Imreh (2011). They specify a local search heuristic for solving a PDP variant that, however, does neglect the LIFO constraint and does not take into account other reasons for reloading effort (see Section 3.1). The 2L-PDP was covered by Malapert et al. (2008). They developed a constraint programming approach for the loading aspects of the problem but did not report numerical results. Ultimately, several basic types of 3L-VRP are not yet satisfactorily treated. This applies in particular for the 3L-PDP.

3 The 3L-PDP and some of its variants

Before giving a more formal definition of the 3L-PDP, we will discuss and illustrate crucial points of this problem.

3.1 Crucial features of the 3L-PDP

As in the classical PDP, a number of requests have to be transported from a pickup point to a delivery point by means of homogeneous vehicles. However, in the 3L-PDP, the demands consist of sets of boxes and they are sent in 3D loading spaces of the vehicles.

We assume that all vehicles are rear-loaded, i.e. the goods are loaded and unloaded at the rear exclusively by movements in length direction of the vehicle (cf. Figure 3). Lifting boxes or moving them in width direction is not permitted in the loading or unloading operation.

At the same time, we want to avoid any *re*loading effort, that is any temporary or permanent repositioning and rotating of boxes *after* loading and *before* unloading. There are different practical reasons to forbid reloading of goods during a pickup and delivery tour. Absence of manpower, tight working time, lack of equipment and shortage of space at customer sites are some of them. Moreover, the goods might be extra heavy, fragile or even hazardous.

Thus, the question arises, which conditions a pickup and delivery tour and the corresponding packing of boxes must observe to rule out any reloading effort.

The first condition is the request sequence (RS) constraint at delivery points that is well-known as last-in-first-out (LIFO) constraint from other integrated routing and loading problems, for example the 3L-CVRP. At a delivery point the RS constraint requires that between a box A to be unloaded and the rear of the vehicle no box B is situated that needs to be unloaded later. Likewise a box B to be unloaded ed later must not lie above box A. Otherwise box B has to be reloaded before box A can be unloaded by a pure movement in length direction.

As also pickup points occur in a pickup and delivery tour, we must have also a RS constraint to exclude reloading of goods at loading sites. At a pickup point the RS constraint requires that between the position of a box A just loaded and the rear of the vehicle or above box A no box B is situated that was loaded at an earlier pickup point. Again, otherwise a reloading of box B would be inevitable.

It is an essential feature of 3L-PDP that the RS constraint (for unloading and loading sites) is not sufficient to rule out any reloading effort. To understand this fact, we consider a simple 3L-PDP instance and a corresponding solution with one route and appropriate packing plans (see Figure 1).

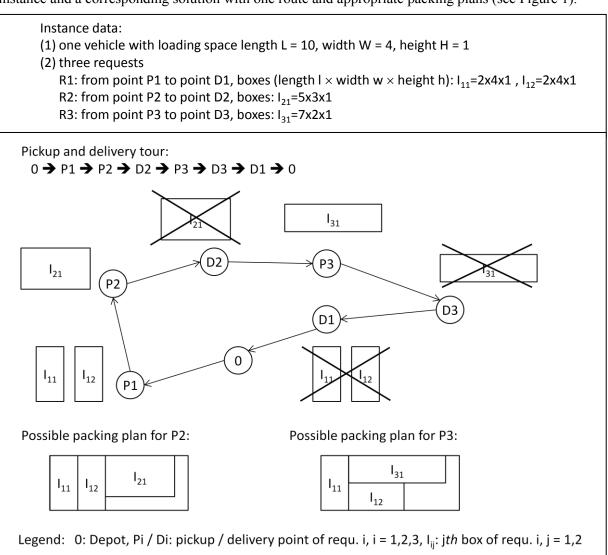


Figure 1: A 3L-PDP instance with a feasible solution (view from above).

It is evident that the route and the appropriate packing plans represent a feasible solution for the

3L-PDP instance given in Figure 1. In particular, the RS constraint in both variants is observed. Nevertheless, we have to state some reloading effort since box I_{12} of request 1 is rotated at the pickup point of request 3. Moreover, the given route could not be implemented if this reloading operation would not be done. Obviously, it is impossible to find two packing plans for the pickup points P2 and P3 such that the boxes of request 1 are located at the same positions in both plans. That is, the boxes of request 1 have to be reloaded at P3 as otherwise the boxes of requests 1 and 3 could not be stowed together.

It is a specific attribute of the 3L-PDP that in a route boxes of a request A are generally transported and packed for a part of the route together with boxes of a request B and for another part of the route together with boxes of a request C (and not with the boxes of B) etc. In the above example the boxes of request 1 are transported first together with the boxes of request 2 and afterwards together with the boxes of request 3.

If packing plans are generated for the different partial routes in which the boxes of request A are "on board", these boxes will generally occupy different places. To exclude a change of placements without fail, i.e. to rule out a reloading effort, we have to introduce a new constraint, the reloading ban: The placement of any box (including the position of a reference corner and the spatial orientation of the box) must not be changed after the box was loaded and before the box is unloaded.

All in all, we can state that reloading effort for the 3L-PDP can only be avoided unerringly if the RS constraint (for unloading and loading sites) and the reloading ban (as above defined) are required at the same time.

However, to meet the reloading ban, we have to find routes for a 3L-PDP instance where each route is completed by a series of interrelated packing plans. In the above example, two interrelated plans are necessary: the first one must contain placements of boxes of requests 1 and 2, the second one must include placements of the boxes of requests 1 and 3. To meet the reloading ban, the placement of boxes of request 1 must be the same in the first and the second plan (making the plans interrelated). The specification of a packing procedure that is able to determine interrelated packing plans for greater routes in short running times presents a fairly difficult task. Therefore, we first look for a simplified 3L-PDP variant that allows us to avoid specifying a packing algorithm for interrelated packing plans.

Instead, we are going to eliminate any reloading effort within a route by means of routing patterns that ensure that the boxes of any request must not be stored together with the boxes of different requests in different partial routes.

The idea of a routing pattern for the 3L-PDP is quite simple. It consists of a series of sub-patterns. Each sub-pattern is a sequence of m ($m \ge 1$) pickup points followed by the corresponding delivery points in inverse order. In Figure 2 two routing patterns and two routes that do *not* correspond to a routing pattern are shown.

```
Routing pattern with sub-patterns with maximal two requests: 0\Rightarrow P1\to P2\to D2\to D1\Rightarrow P3\to P4\to D4\to D3\Rightarrow 0 Routing pattern with sub-patterns with maximal three requests: 0\Rightarrow P1\to P2\to P3\to D3\to D2\to D1\Rightarrow P4\to P5\to D5\to D4\Rightarrow 0 Route that does not follow a routing pattern: 0\to P1\to P2\to D2\to P3\to D3\to D1\to 0 Route that does not follow a routing pattern: 0\to P1\to P2\to D2\to P3\to D3\to D1\to 0 Route that does not follow a routing pattern: 0\to P1\to P2\to D1\to D2\to 0 Legend: 0: Depot, Pi / Di: pickup / delivery point of request i, i = 1,...,5, \Rightarrow: sub-pattern before is finished
```

Figure 2: Examples of routing patterns and routes that not correspond to routing patterns.

If a route follows a routing pattern, the loading space will become empty again each time after a sub-pattern is finished. Hence, the packing plans that are needed for subsequent sub-patterns (or partial routes) are independent of each other. The boxes of a request have to be stowed together only with boxes of requests of the same sub-pattern. Thus, only one packing plan per request is needed and there is no need to reload the boxes of any request.

If all routes of a solution of a 3L-PDP instance follow a routing pattern in the above sense, we will say that the independent partial routes (IPR) constraint holds.

We are now ready to specify a spectrum of five 3L-PDP variants (see Table 2). We always require the RS constraint at loading sites. The 3L-PDP variants are defined by means of the RS constraint for

unloading sites, the reloading ban and the independent partial route constraint. For each variant and each constraint the entry is "y", if the constraint is required and "n" if not. In case the IPR condition and the RS constraint at loading sites is required, RS constraint at unloading sites and reloading ban are automatically satisfied (see Section 4.3); this is marked by entry "a". Provided none of the three defining constraints must be met, a high reloading effort is to be expected and the total travel distance will be very low. In case only the RS constraint at unloading sites holds the reloading effort will be medium while the total travel distance will be low. The same applies if only the reloading ban is required while the RS constraint is not to be observed. For the other variants the reloading effort is zero and the total travel distance is relatively large. Provided the reloading effort is ruled out by the independent partial route condition the total travel distance is higher as this constraint restricts the solution space stronger than the reloading ban.

Table 2: Five 3L-PDP variants (y: yes, n: no, a: automatically).

#	RS	RS	Reloading	Independent	Reloading	Travel
#	loading	unloading	ban	partial routes	effort	distance
1	У	n	n	n	high	very low
2	У	У	n	n	medium	low
3	У	n	У	n	medium	low
4	У	У	У	n	zero	medium
5	У	а	а	У	zero	high

As stressed above we will focus on the 3L-PDP without any reloading. Nevertheless, the first three 3L-PDP variants are also of interest. A comparison should consider not only the saving of total travel distance in variants 1 to 3 but also show the reloading effort of the first three variants. However, in this paper we will only consider the elimination of reloading effort by means of the independent partial routes condition (i.e. variants 3 and 4 are not considered here).

Further routing and packing constraints are taken into account. As in the 1D-PDP, we limit the number of routes by a given number of vehicles v_{max} (assuming that each vehicle performs only one route). Also the route length is limited explicitly since the capacity of vehicles does not force a limited route length in a pickup and delivery mode. As usual for 3L-VRP we extend the problem formulation by some packing constraints introduced by Gendreau et al. (2006), namely a weight constraint, an orientation constraint, a support constraint and a fragility constraint. This procedure is beneficial since it facilitates numerical comparisons with other 3L-VRPs. All six aforementioned constraints are included in all problem variants listed in Table 2.

3.2 Problem definition

Now we specify the 3L-PDP more formally. We are given n requests each consisting of a loading site i, an unloading site n+i and a set I_i of goods that are to be transported from i to n+i (i=1,...,n). There are v_{max} identical vehicles, originally located at the single depot (denoted by 0), with a rectangular loading space with length L, width W and height H. Let $V = \{0,1,...,n,n+1,...,2n\}$ be the set of all nodes, i.e. loading and unloading sites including the depot. Let E be a set of undirected edges (i,j) that connect all node pairs ($0 \le i, j \le 2n, i \ne j$) and let G = (V, E) be the resulting graph. Let travel costs c_{ij} ($c_{ij} \ge 0$) be assigned to each edge (i,j) and let the travel costs be symmetric, i.e. $c_{ij} = c_{ji}$ ($0 \le i, j \le 2n, i \ne j$). Set I_i includes m_i rectangular pieces (boxes) I_{ik} and box I_{ik} has the length I_{ik} , the width I_{ik} and the height I_{ik} (I_{ik}) is a simple formal I_{ik} and the height I_{ik} (I_{ik}) is a simple formal I_{ik} and the height I_{ik} (I_{ik}) is a simple formal I_{ik} and the height I_{ik} (I_{ik}) is a simple formal I_{ik} (I_{ik}) is a simple formal I_{ik} and the height I_{ik} (I_{ik}) is a simple formal I_{ik}).

The loading space of each vehicle is embedded in the first octant of a Cartesian coordinate system in such a way that the length, width and height of the loading space lie parallel to the x, y, and z axes. The placement of box I_{ik} in a loading space is given by the coordinates x_{ik} , y_{ik} , and z_{ik} of the corner of the box closest to the origin of the coordinates system; in addition, an orientation index o_{ik} indicates which of the possible spatial orientations is selected (i = 1,...,n, $k = 1,...,m_i$). A spatial orientation of a box is given by a one-to-one mapping of the three box dimensions and the three coordinate directions.

A packing plan *P* for a loading space comprises one or more placements and is regarded as feasible if the following three conditions hold: (FP1) each placed box lies completely within the loading space; (FP2) any two boxes that are placed in the same truck loading space do not overlap; (FP3) each placed box lies parallel to the surface areas of the loading space. Figure 3 shows a loading space with placed boxes. Each vehicle is loaded and unloaded at the rear and empty at the beginning of a route.

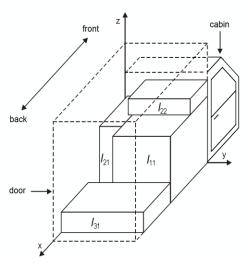


Figure 3: A loading space with placed boxes.

A feasible route R is a sequence of 2p+2 nodes $(p \ge 1)$ that starts and ends at the depot. R should include the loading and unloading sites of p different (among the n given) requests and each loading site must precede the unloading site of the same request. A solution of the 3L-PDP is a set of v sequences $(R_l, P_{l,1}, ..., P_{l,2p_l})$, where R_l is a route and $P_{l,q}$ is a packing plan $(l = 1, ..., v, q = 1, ..., 2p_l, p_l$ denotes the number of requests of route l).

 $P_{l,q}$ represents the packing pattern of route l after having visited its (q+1)th node, i.e. after some boxes were loaded or unloaded at the (q+1)th node of route l. To be feasible, a solution must fulfil the following three conditions: (F1) all routes R_l and packing plans $P_{l,q}$ are feasible (l = 1,...,v, $q = 1,...,2p_l$); (F2) the loading site and the unloading site of each request occurs once in one route R_l (l = 1,...,v); (F3) the packing plan $P_{l,q}$ for a route R_l and its (q+1)th node contains exactly placements for those boxes which are to be loaded but not (yet) to be unloaded at the first q+1 nodes of the route. In addition, the following routing and packing constraints are to be satisfied optionally:

- (C1) Request sequence constraint (RS constraint): A packed box b of a certain request is said to be in unloading position if there is no packed box b of another request between b and the rear of the vehicle or above box b (cf. Figure 3). Loading requirement (C1-1): If the (q+1)th node of route l is a loading site, then all boxes to be loaded there must be in unloading position in the packing plan $P_{l,q}$, i.e. after loading (l = 1, ..., v, $q = 1, ..., 2p_l$). Unloading requirement (C1-u): If the (q+1)th node is an unloading site, then all boxes to be unloaded there must be in unloading position in the packing plan $P_{l,q-1}$, i.e. before unloading (l = 1, ..., v, $q = 1, ..., 2p_l$). This constraint ensures that all boxes of a given request can be loaded or unloaded exclusively by movements parallel to the longitudinal axis of the loading space of a vehicle and without moving boxes of other requests.
- (C2) Reloading ban: Each box I_{ik} of request i must not be moved after loading and before unloading $(i=1,...,n,\ k=1,...,m_i)$. If the box I_{ik} is loaded at the (q+1)th node and unloaded at the (q'+1)th node of route l, its placement $(x_{ik},\ y_{ik},\ z_{ik},\ o_{ik})$ must be the same in the packing plans $P_{l,q},\ P_{l,q+1},...,P_{l,q'-1}$ $(i=1,...,n,\ k=1,...,m_i,\ l=1,...,v,\ 1\leq q< q'\leq 2p_l)$.
- (C3) Independent partial routes constraint: Each route R_l follows a routing pattern, i.e. it consists of one or more sub-patterns (l = 1,...,v). A sub-pattern consists of a series of one or more loading sites (pickup points) followed by the corresponding unloading sites (delivery points) in inverse order.
- (C4) Weight constraint: Each box I_{ik} has a positive weight d_{ik} (i = 1,...,n, $k = 1,...,m_i$) and the total weight of all boxes in a packing plan $P_{l,q}$ must not exceed a maximum load weight D (l = 1,...,v, $q = 1,...,2p_l$).
- (C5) Orientation constraint: The height dimension of all boxes is fixed, while horizontal 90° turns of boxes are allowed. Thus only two of six values are allowed for the orientation index o_{ik} of a placement ($i = 1,...,n, k = 1,...,m_i$).
- (C6) Support constraint: If a box is not placed on the floor, a certain percentage a of its base area has to be supported by other boxes.
- (C7) Stacking constraint: A fragility attribute f_{ik} (i = 1,...,n, $k = 1,...,m_i$) is assigned to each box. If a box is fragile ($f_{ik} = 1$), only other fragile boxes may be placed on its top surface, whereas both

fragile and non-fragile boxes may be stacked on a non-fragile box ($f_{ik} = 0$).

- (C8) Route length constraint: The total distance of a route must not exceed a specified maximum d_{max} . This constraint can also be understood as a route duration constraint if the vehicle velocity is set to a constant.
- (C9) Route number constraint: The number of routes v must not exceed the number of vehicles v_{max} .

Finally, the 3L-PDP consists of determining a feasible solution that meets some of the constraints (C1) - (C9) and minimizes the total travel distance of all routes. More precisely, we consider the variants of 3L-PDP as specified in Table 1 (see above) and require constraints (C1) to (C3) in accordance to Table 1. The other constraints (C4) to (C9) are stipulated for each of the five variants of the 3L-PDP.

Figure 4 illustrates a simple 3L-PDP instance and the routes of a possible solution (while edges that do not belong to these routes are not shown.)

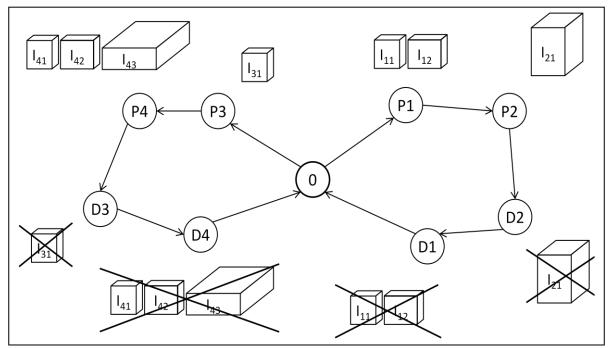


Figure 4: 3L-PDP instance with routes of a solution (legend see Fig. 2).

4 A hybrid algorithm for the 3L-PDP

In the sequel, we describe a hybrid algorithm for the 3L-PDP consisting of two separate procedures for routing and packing. The routing procedure is derived from the adaptive LNS heuristic for solving the PDPTW by Ropke and Pisinger (2006). Boxes are loaded into vehicles by the tree search 3D packing algorithm by Bortfeldt (2012). In the following description, emphasis is laid on the integration of routing and packing.

4.1 Routing procedure

The routing procedure is roughly outlined in Figure 5. First, an initial solution is constructed. Afterwards, an iterative neighborhood search is carried out until a time limit is exceeded. Within each iteration, a number ξ of requests to be removed and reinserted in the solution is selected randomly. Several removal and insertion heuristics are available. Among them, one removal and one insertion heuristic are selected randomly per iteration. The next solution is generated by the selected heuristics Rh and Rh according to $S_{next} := Rh(Rh(S_{curr}, \xi))$. If S_{next} is accepted in a dedicated test, it becomes the new current solution S_{curr} and the best solution S_{best} is updated if necessary. Otherwise, the initial solution of the next iteration S_{curr} remains unchanged.

Figure 5: LNS-based routing algorithm for the 3L-PDP.

The acceptance test follows the well-known simulated annealing rule and according to this, the search is embedded in an annealing process with a geometric cooling schedule. Differently to the original adaptive LNS, the selection probabilities for the removal and insertion heuristics are fix; i.e. a pure LNS is performed. Moreover, no noise term is applied to the objective function.

Since the number of vehicles is limited, it may happen that the initial solution or a later generated solution is incomplete, i.e. some requests are missing. To cope with this situation, the concept of a virtual request bank is used as in the original ALNS heuristic. The objective function is specified as the sum f(s) = ttd(s) + Mnmc(s), where s is a given solution, ttd stands for its total travel distance, nmc is the number of missing requests and M is a sufficiently large constant. By this definition, solutions with less missing requests are always preferred.

The removal and insertion heuristics are basically adopted from the original ALNS heuristic and briefly summarized in Table 3. Within the Shaw removal, the relatedness of requests is expressed by means of two factors, namely the locations of their pickup and delivery sites and the weights of their item sets. Hence, the relatedness of the two requests i and j is calculated by the blended index $r(i,j) = w_{r1}(c'_{ij} + c'_{i+n,j+n}) + w_{r2}|v'_i - v'_j|$, $1 \le i < j \le n$, where c'_{ij} , $c'_{i+n,j+n}$ and v'_i lie in the interval [0,1]; c'_{ij} ($c'_{i+n,j+n}$) denotes the normalized distance between the pickup points i and j (the delivery points i+n and j+n); v'_i denotes the normalized weight of request i. The weights w_{rp} (p = 1, 2) allow for a different weighting of the distances and weights difference.

The Tour removal has been added in order to drive the search into regions where feasible solutions with less tours can be found. Although the minimization of the number of tours is not an explicit goal, this procedure can be helpful to identify high-quality solutions in terms of total travel distance.

Heuristic	Description
Random removal Rh _R	Removes iteratively requests that are selected at random.
Shaw removal Rh _s	Removes iteratively requests that are related in terms of location and weight.
Worst removal Rh _w	Removes iteratively a request whose removal leads to the largest cost (total travel distance) reduction.
T I Db	
Tour removal Rh _⊤	Removes all requests from a randomly chosen route. If less than ξ requests are removed
	in this way, further requests will be removed with Shaw removal.
Greedy insertion Ih _G	Inserts iteratively requests into the solution such that the increase of the cost function is minimal.
Regret-2 insertion Ih _{R2}	Inserts iteratively requests into the solution such that the gap in the cost function between
	inserting the request into its best and its second best route is maximal.
Regret-3 insertion Ih _{R3}	Inserts iteratively requests into the solution such that the sum of two gaps in the cost function is
	maximal. The first gap results from inserting the request into its best and its second best route,
	while the second gap results from inserting the request into its best and its third best route.

Table 3: Removal and insertion heuristics of the LNS heuristic for 3L-PDP.

The insertion heuristics are based on insertion moves and the concept of insertion cost. An insertion move is specified by four parameters: i denotes the inserted request $(1 \le i \le n)$, k indicates the route in which i is inserted $(1 \le k \le v)$, β and ε are the positions where the loading and unloading site of request i are inserted into route k $(1 \le \beta \le 2p(k)+1, 2 \le \varepsilon \le 2p(k)+2, \beta < \varepsilon)$; p(k) is the number of requests that currently belong to route k. The insertion cost $\Delta f(i,k,\beta,\varepsilon)$ of an insertion move stands for the increase of the objective function value if the move is implemented. Only those insertion moves are admitted that do not violate the weight constraint (C4) and the route length constraint (C8). For a

given request and a route k, having currently p(k) requests, at most (2p(k)+1)(2p(k)+2)/2 feasible combinations for the index pair (β, ε) are available. Figure 6 shows two variants of inserting a request into an existing route.

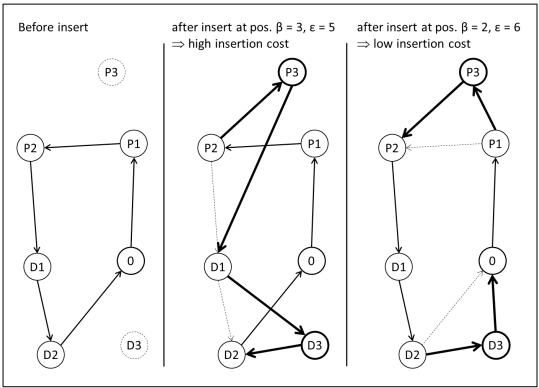


Figure 6: Insertion of a request into a route (bold lines: added edges, dotted lines: removed edges).

For the insertion variant $(\beta, \varepsilon) = (2,6)$ (on the right) the insertion cost $\Delta f(i,k,\beta,\varepsilon)$ results by adding together the distances $P1 \rightarrow P3$, $P3 \rightarrow P2$, $D2 \rightarrow D3$ and $D3 \rightarrow 0$ and subtracting then $P1 \rightarrow P2$ und $D2 \rightarrow 0$.

The insertion cost of a request i into a route k is specified as $\Delta f(i,k) = \min_{\beta,\varepsilon} \Delta f(i,k,\beta,\varepsilon)$, i. e. $\Delta f(i,k)$ is given by the cheapest insertion move of request i into route k. The insertion heuristics perform generally n iterations. The Greedy insertion Ih_G selects in each iteration the (request, route)-pair (i_0, k_0) for insertion which minimizes the insertion cost $(\Delta f(i^0, k^0) = \min_{i,k} \Delta f(i,k))$.

The Regret-2 insertion Ih_{R2} heuristic selects per iteration the request i_0 that maximizes the regret value $\rho_2(i) = \Delta f(i, k_2(i)) - \Delta f(i, k_1(i))$; k_1 and k_2 ($k_1 \neq k_2$) are those routes in which request i can be inserted with smallest and second smallest insertion cost ($\Delta f(i, k_1(i)) \leq \Delta f(i, k_2(i)) \leq \Delta f(i, k)$) $\forall k, k \neq k_1, k \neq k_2$), respectively. Finally, we mention that the regret value for the Regret-3 insertion Ih_{R3} is calculated according $\rho_3(i) = \Delta f(i, k_2(i)) - \Delta f(i, k_1(i)) + \Delta f(i, k_3(i)) - \Delta f(i, k_1(i))$.

The initial solution is constructed by means of the Regret-2 insertion heuristic starting with an empty solution.

4.2 Integration of routing and packing

To provide feasible packing plans for routes of solutions 3D packing checks are performed that are integrated in two parts of the routing procedure.

Let a new solution (s_{next}) be generated from an old one (s_{curr}) by means of a removal heuristic Rh and a insertion heuristic Ih according to $s_{next} := Ih(Rh(s_{curr}, \xi))$ and consider a route of s_{curr} . If Rh and Ih are applied to the route two cases can occur. In general, some requests (i.e. pairs of a pickup and delivery point) of the route are removed and some new requests are reinserted. It might also occur that only old requests are removed from the route without inserting new ones. In the former case, it will suffice to integrate packing checks in the insertion heuristic that is applied after the removal heuristic. In the latter case, it will be mostly possible to store the boxes of the remaining requests at all remaining sites of a route in a feasible way, too. Therefore, packing checks are integrated in the insertion heuristics exclusively (and not in removal heuristics) and these checks are called insertion packing checks.

However, sometimes the boxes of a given set can be stored in the loading space of a route in a fea-

sible way, while this is no longer the case after some of the boxes were removed. Such a situation may occur, e.g. if a box that is needed to provide sufficient support for another fragile box was removed. To cope with these cases, packing checks will also be applied to all routes of a solution s_{next} within the acceptance test of s_{next} (see Figure 5) and these checks are called acceptance packing checks. Especially all routes that did result earlier by a pure removing of requests are checked. If there is at least one site for which no feasible packing plan can be provided, the solution s_{next} will be discarded and the search continues with the last accepted solution. By this measure it is prevented that an accepted solution ever includes an infeasible route in terms of packing.

Subsequently, the integration of insertion packing checks is shown by means of the Greedy insertion heuristic.

In Figure 7 the Greedy insertion heuristic is shown in detail. It is based on the procedure select_best_insertions that performs the packing checks and is shown in Figure 8. The Greedy insertion heuristic takes an incomplete solution, a set of missing requests and the best solution so far as input values. In each loop cycle the best (minimum cost) insertion is determined, related to the requests still missing and implemented before the set of missing requests is updated. The procedure select_best_insertions is used to deliver the best insertion for a given request. In each cycle the number of still missing requests nmr_{wi} for which no feasible insertion was found at all is counted.

```
greedy_insertion (in: set of missing requests Rm, sbest, inout: solution s)
        repeat
                  min\_cost := \infty
                                                                        // no. missing requests without insertion
                  nmr_{wi} := 0
                  for all rq ∈ Rm do
                        I<sub>best</sub>(rq) := select_best_insertions(s,rq,1) // set I<sub>best</sub>(rq) receives best rq-insertion
                        if |I_{best}(rq)| = 0 then nmr_{wi} := nmr_{wi} + 1 // request without insertion
                            if cost of best rq-insertion < min_cost then
                                 rq<sub>ins</sub> := rq; min cost := cost of best rq-insertion endif
                        endif
                  endfor
                  if nmr_{wi} > nmr(s_{best}) then return endif // no useful solution
                  if nmr_{wi} < |Rm| then update s by insertion in I_{best}(rq_{ins}); Rm := Rm \setminus \{rq_{ins}\} endif
        until (|Rm| = 0 or nmr_{wi} = |Rm|)
end.
```

Figure 7: Greedy insertion heuristic.

If in any cycle nmr_{wi} is greater than the number of missing requests $nmr(s_{best})$ in the best solution found so far, then a further computation is useless and the heuristic will return.

Otherwise, a solution is provided in the end that has no more missing requests than the best solution so far or is even a feasible and complete solution.

The procedure select_best_insertions is organized in two parts. In the first part (for-loop) all potential insertions of a given request rq into any route of a given solution s are provided. Each insertion must be feasible (only) in terms of route length (C8), route number (C9) and weight (C4). In case of the 3L-PDP variants 2 or 5 the RS unloading constraint (C1-u) or the IPR constraint (C3) are checked here, too (to be explained later). The minimum cost insertions of all routes are collected in a list I_{cand} .

In the second part (*while*-loop), the insertions of I_{cand} are examined by ascending costs. In each cycle the currently minimum cost insertion ins_{best} undergoes a 3D packing check, i.e. the insertion ins_{best} is applied to its route and the route is then checked in terms of the constraints (C1-l) and (C5) to (C7). If the outcome is positive, insertion ins_{best} is included into the set of best insertions I_{best} (and removed in I_{cand}). Otherwise the next cheapest insertion for the route of ins_{best} (if any) will replace ins_{best} in list I_{cand} . The procedure returns if I_{best} has enough (n_{ins}) insertions or if I_{cand} is empty. Any two insertions in I_{best} belong to different routes.

Two features of the procedure select_best_insertions should be stressed. First, one-dimensional checks are made before 3D packing checks are carried out. Second, all possible insertions are first evaluated and sorted by cost *before* the "expensive" packing checks are made. By this technique, called "evaluating first, packing second", the packing effort is kept low since the packing checks can be aborted each time after few (3D-)feasible insertions have been detected.

The procedure select_best_insertions is also used for the Regret-2 and Regret-3 insertion heuristics. In every cycle these heuristics retrieve the best two (three) insertions from select_best_insertions for all requests currently not contained in the (incomplete) solution to calculate the requests regret values. For each request, these two (three) insertions must belong to different routes. Finally in each cycle the request with maximal regret value is inserted into the solution, i.e. these requests' best insertion is implemented. For more details about the Regret-2 and Regret-3 insertion heuristic see Bortfeldt et al. (2015).

Our implementation of the LNS routing procedure can also be applied to the (1D) PDP. In this situation, the 3D packing test is omitted and only the route length (C8), route number (C9), and weight constraint (C4) are checked.

```
select_best_insertions (in: solution s, request rq, no. of required insertions nins,
                                 out: set of best rq-insertions I<sub>best</sub>)
         I_{best} := \emptyset; list of insertion candidates I_{cand} := \emptyset
         for all routes r of solution s do
                     I<sub>route</sub>(r) := set of all 1D-feasible insertions of rq in route r
                     sort I<sub>route</sub>(r) by ascending cost
                     if |I_{route}(r)| > 0 then I_{cand} := I_{cand} \cup \{I_{route}(r)(1)\} endif // add first insertion of I_{route}(r)
         endfor
         while |I_{best}| < n_{ins} and |I_{cand}| > 0 do
                     sort Icand by ascending cost
                     best insertion ins<sub>best</sub> := I_{cand}(1); I_{cand} := I_{cand} \setminus \{ins_{best}\}
                     perform 3D packing check of insertion insbest, i.e. of the resulting route
                     if 3D packing check of ins<sub>best</sub> successful then
                            I_{best} := I_{best} \cup \{ins_{best}\} // next best insertion found
                     else r := route of ins<sub>best</sub>
                            I_{route}(r) := I_{route}(r) \setminus \{ins_{best}\} // remove ins_{best}
                            if |I_{route}(r)| > 0 then I_{cand} := I_{cand} \cup \{I_{route}(r)(1)\} endif // add (new) first insertion
         endwhile
end.
```

Figure 8: Procedure select_best_insertions with packing check.

4.3 Packing checks

The insertion packing checks and the acceptance packing checks are now explained in detail.

Basically, for each route of a solution and each site visited in this route a feasible packing plan has to be provided. The plan must stow all boxes that are already loaded and not yet unloaded after the visit of this site. Now we ask whether existing feasible packing plans for selected sites of a route guarantee the existence of feasible packing plans for other sites. It turns out that this is the case at least if additional assumptions hold that are based on the required constraints of the 3L-PDP variants dealt with in this paper, i.e. the variants 1, 2 and 5 (see Table 2). By using these additional assumptions we want to reduce the effort spent for packing checks. We first deal with the 3L-PDP variants 2 and 5 and afterwards with variant 1.

We define a sequence of open pickup points (SOPP) as a sequence of pickup points within a route of a 3L-PDP solution having following characteristics: (i) the last point of the sequence is followed by a delivery point in the route; (ii) the sequence contains all and only pickup points of the route whose delivery points lie behind the last sequence point.

Let m_2 ($m_2 \ge 1$) be the number of consecutive pickup points lying at the end of the SOPP. Let m_1 ($m_1 \ge 0$) be the number of pickup points that are separated from the last m_2 pickup points by at least one delivery point. Then the sequence can be denoted as P_i , $i = 1, ..., m_1, m_1 + 1, ..., m_1 + m_2$ (i.e. $P_{m_1 + m_2}$ is the last point).

We say that a packing plan for pickup point $P_{m_1+m_2}$ of a SOPP satisfies the cumulative request sequence constraint for loading sites (CRS-I) if the following conditions hold: (i) there are no boxes of a request j (loaded at pickup point P_j) between a box of request i and the rear of the vehicle; (ii) there are no boxes of request j above a box of request i (i, $j = 1, ..., m_1+m_2$, j < i).

Proposition 1: Let a feasible plan for pickup point $P_{m_1+m_2}$ of a SOPP exist that meets the constraints (C1-l) and (C5) to (C7) and observes the CRS-l constraint. Then feasible packing plans observing constraints (C1-l) and (C5) to (C7) do also exist for pickup points P_i ($i = m_1+1,...,m_1+m_2-1$).

Proof: Clearly, a packing plan for a pickup point that observes the CRS-I constraint also meets the RS constraint for loading sites (C1-I). If the boxes of the last request m_1+m_2 are removed, a packing plan for pickup point $P_{m_1+m_2-1}$ results that also meets the CRS-I constraint, hence the (C1-I) constraint. The plan for $P_{m_1+m_2-1}$ also satisfies support constraint (C6), as no boxes were removed that could serve for supporting boxes of requests 1 to m_1+m_2-1 (condition (ii) in CRS-I constraint definition). Constraints (C5) and (C7) as well as feasibility conditions (FP1) to (FP3) are trivially met in the plan for $P_{m_1+m_2-1}$ because they hold in the plan for $P_{m_1+m_2}$. For the pickup points P_i ($i = m_1+1,...,m_1+m_2-1$), packing plans can be derived in a similar manner.

Now we introduce a further constraint with regard to routing called inverse delivery points sequence (IDPS) constraint. A route meets the IDPS constraint if the following condition holds: given any two requests i and j that are transported together at least between two consecutive points of a route; if the pickup point P_i lies before P_i , then the delivery point D_i lies behind $D_i(i,j=1,...,n,i\leq j)$.

Proposition 2: Let a route be given that observes the IDPS constraint and a SOPP within the route. Let a packing plan for the (last) pickup point $P_{m_1+m_2}$ exist that is feasible, meets the constraints (C1-l) and (C5) to (C7) and satisfies the CRS-l constraint. Then feasible packing plans observing the constraints (C1-u) and (C5) to (C7) do also exist for the consecutive delivery points following pickup point $P_{m_1+m_2}$.

Proof: The points following $P_{m_1+m_2}$ must be the delivery points $D_{m_1+m_2}$, $D_{m_1+m_2-1}$,..., $D_{m_1+m_2-m_3}$ ($0 \le m_3 \le m_2$) in this order since another set and another order of delivery points would contradict the IPDS constraint. The boxes of request m_1+m_2 are already in unloading position if the vehicle arrives in $D_{m_1+m_2}$. After these boxes were unloaded the boxes of request m_1+m_2-1 are in unloading position due to the CRS-I constraint, i.e. constraint (C1-u) is met in the plan for $D_{m_1+m_2}$. Constraints (C5) to (C7) and feasibility conditions (FP1) to (FP3) are verified for the plan for delivery point $D_{m_1+m_2}$ as in proof of Property 1. Feasible packing plans for further consecutive delivery points can be derived similarly.

The above considerations show that for 3L-PDP variants 2 and 5 it is sufficient to construct feasible packing plans for the last pickup points of all SOPPs of a given route. Feasible packing plans that observe the RS constraint (C1-I or C1-u) and constraints (C5) to (C7) can in this case be derived for all other pickup points and all delivery points of this route.

However, this claim holds only if two conditions are fulfilled. On the one hand, the constructed packing plans for the last pickup points of SOPPs must observe the CRS-l constraint being stronger than the (C1-l) constraint. On the other hand, the IDPS constraint for routes must be required. This constraint is included in the independent partial routes constraint (see Section 3.1); hence it holds automatically in problem variant 5. In problem variant 2 the IDPS constraint is substituted for the RS constraint for unloading sites (C1-u). This is possible as the RS constraint for loading sites (C1-l) and the IDPS constraint result in packing plans for delivery points that meet constraint (C1-u) as shown in Property 2 (this way also the entry "a" in line 5 and column "RS unloading" in Table 2 is justified).

Acceptance packing checks for problem variants 2 and 5 are carried out exactly as described before. An insertion packing check is performed each time another request is inserted into a route (see Section 3.2). Packing plans are then to be provided only for those last pickup points of SOPPs that lie between the inserted pickup point and the inserted corresponding delivery point since for the other parts of the route feasible packing plans are provided with the unmodified route of the former solution.

The procedure of packing checks for a route in 3L-PDP variants 2 and 5 is illustrated by two examples in Figure 9. In the first example (variant 2), boxes of some requests, e.g. 1, are loaded in multiple packing plans with possibly different placements. In the second example (variant 5) each request is stowed only one time due to the IPR constraint. Hence, there is no reloading effort at all.

In the 3L-PDP variant 1, the RS constraint for loading sites (C1-l) has to be observed. Hence, packing checks for pickup points are carried out as in problem variants 2 and 5. However, the RS constraint for unloading sites (C1-u) and a fortiori the stronger IDPS constraint no longer holds. Therefore, packing plans for delivery points can no longer be derived generally from packing plans for previous pickup points and their existence is no longer guaranteed.

Given route		
$0 \rightarrow P1 \rightarrow P2 \rightarrow D2 \rightarrow$	$P3 \rightarrow P4 \rightarrow P5 \rightarrow D5 \rightarrow D4 \rightarrow P6 \rightarrow D6 - P6 \rightarrow D6 \rightarrow$	\rightarrow D3 \rightarrow D1 \rightarrow 0
Sequence of open	Packing plan incl. CRS-I constraint	Derived packing plans
oickup points	to be provided for site	result for sites
$1. P1 \rightarrow P2$	P2	P1, D2
2. $P1 \rightarrow P3 \rightarrow P4 \rightarrow P5$	P5	P3, P4, D5, D6
$8. P1 \rightarrow P3 \rightarrow P6$	P6	D6, D3, D1
Given route $0 \rightarrow P1 \rightarrow P2 \rightarrow D2 \rightarrow$	$D1 \rightarrow P3 \rightarrow P4 \rightarrow P5 \rightarrow D5 \rightarrow D4 \rightarrow D3 -$	\rightarrow P6 \rightarrow D6 \rightarrow 0
Sequence of open	Packing plan incl. CRS-I constraint	Derived packing plans
pickup points	to be provided for site	result for sites
$1. P1 \rightarrow P2$	P2	P1, D2, D1
2. $P3 \rightarrow P4 \rightarrow P5$	P5	P3, P4, D5, D4, D3
	P6	D6

Figure 9: Packing checks in 3L-PDP variants 2 and 5.

Instead, feasible packing plans for all delivery sites of a given route must be provided separately. This is done in the following way:

- (1) If a vehicle arrives at a delivery site, all boxes of the corresponding request, say A, are to be unloaded. Since the RS constraint (C1-u) is not required, some boxes of requests B, C, etc. may stand in the way of the A-boxes. All requests which were loaded after request A and are not already unloaded at the current delivery site are called blocking requests. For simplification it is assumed that all boxes of all blocking requests are to be temporarily unloaded.
- (2) It can occur that there are no blocking requests at all, i.e. request A is the last in the loading sequence of requests. In this case the packing plan for the current delivery site results from the plan for the former site simply by removing the A-boxes. The resulting plan is feasible and observes the constraints (C5) to (C7) if the former plan has these characteristics (see Prop. 2).
- (3) Otherwise a new feasible packing plan must be built for the current delivery site. The plan must contain placements for the loaded and not yet unloaded boxes (i.e. no longer placements of *A*-boxes).
- (4) In particular, the requests that are temporarily to be unloaded must be considered for the new packing plan. We specify two policies for doing this. In the first policy (resulting in subvariant 1A), the original loading order of all requests is maintained. In the second policy (subvariant 1B), the original loading order is modified as the order of the temporarily unloaded requests is now chosen inverse to the order of corresponding delivery points. Clearly, the second loading order should result in less reloading effort at the following delivery sites.
- (5) For the specified loading order, the packing heuristic generates a packing plan (if possible) in such a way that constraints (C5) to (C7) and the CRS-l constraint for the given loading order is fulfilled.
- (6) For the requests that have to be temporarily unloaded, a reloading effort is to be calculated in any case. For the boxes of other requests, the placements in the packing plan for the current delivery site are compared with the placements in the packing plan of the previous site. Only for boxes with changed placements a reloading effort is calculated (including reloading effort for their blocking requests if necessary).
- (7) Similar differences concerning the scope of checks exist between acceptance packing checks and insertion packing checks as in problem variants 2 and 5 (see above).
- (8) The structure of input data of a packing check for a pickup point and for a delivery point is the same. In any case, the loading order of the relevant requests is needed as well as the box set per request.

Packing checks for problem variant 1 are illustrated by an example in Figure 10 that considers only delivery sites.

Given route $0 \rightarrow P1 \rightarrow P2 \rightarrow D1 \rightarrow P3 \rightarrow P4 \rightarrow P5 \rightarrow D3 \rightarrow D4 \rightarrow D5 \rightarrow D2 \rightarrow 0$								
Delivery site	New packing plan to be provided	Relevant requests	Assumed blocking requests	Loading order				
1. D1	yes	2	2	2				
2. D3	yes	2,4,5	4,5	$2 \rightarrow 4 \rightarrow 5 \text{ (1A)}$ $2 \rightarrow 5 \rightarrow 4 \text{ (1B)}$				
3. D4	yes (1A) no (1B)	2,5	5	$2 \rightarrow 5$				
4. D5	no							
5. D2	no							

Figure 10: Packing checks for delivery sites in 3L-PDP variant 1.

4.4 Packing procedure

For a given loading sequence of requests and the corresponding sets of boxes, the packing procedure tries to determine a complete solution, i.e. a packing plan stowing all given boxes. The generated packing plan is feasible and observes the constraints (C5) to (C7) as well as the CRS-l constraint (including the (C1-l) constraint). A depth first search is carried out by means of the recursive procedure add_placement shown in Figure 11. A stowage plan *currentSolution* is transferred and then extended in different variants by one further box placement for each procedure call.

As the search is started, the solution *currentSolution* is set empty, the set *freeBoxes* is filled by all boxes (incl. data concerning loading sequence) and the list *potentialPlacements* is filled by all feasible box placements in the lower left front corner of the loading space $L \times W \times H$ (cf. Figure 3).

The procedure add_placement checks first whether the current packing check can be aborted. This is done, i.e. all running instances of procedure add_placement are aborted, if *currentSolution* is a complete solution or if the number of calls of add_placement exceeds a given limit *maxApCalls*. The current instance of the procedure is aborted if there is at least one free box without a potential placement, i.e. if a complete solution can no longer be achieved.

Candidates for the next placement are selected from the list *potentialPlacements* and provided in the list *currentPlacements*. All these placements are then tried alternatively. For each placement, the current solution, the set of free boxes, and the list of potential placements are updated accordingly before procedure add_placement is called again. To update the list *potentialPlacements*, all potential placements that can no longer be implemented are removed. Additional potential reference points for new potential placements are determined as extreme points (see Crainic et al., 2008).

```
add_placement (in: freeBoxes, potentialPlacements, inout: currentSolution)
if all boxes stowed in currentSolution or number of procedure calls > maxApCalls then
       abort packing check endif
// abort current instance
if there is at least one free box without placement in potential Placements then return endif
provide list currentPlacements with potential placements that are currently to be tried
for i := 1 to |currentPlacements | do
       currentSolution' := currentSolution \cup \{ currentPlacements(i) \}
                                                                               // add placement to solution
       freeBoxes' := freeBoxes \ { currentPlacements(i).box }
                                                                               // update free boxes
      potentialPlacements' := update(potentialPlacements)
                                                                               // update potential placements
       add_placement (currentSolution', freeBoxes', potentialPlacements')
                                                                               // recursive call
endfor
end.
```

Figure 11: Packing procedure add_placement.

The selection of placements currently to be tried among all potential placements is governed by two rules. On the one hand, it is ensured that a vehicle is loaded from the front to the back, from bottom to top with lower priority, and from left to right with lowest priority. Hence, placements with smaller x-coordinates of the reference corner are preferred, etc. On the other hand, the selection is made taking into account the CRS-l constraint. Placements of boxes are preferred that belong to earlier loaded requests and, therefore, have to be stowed nearer to the cabin. The placement selection is controlled by the integer parameters maxBoxRankDiff and maxRefPoints where higher parameter values lead to a larger set of currently tried placements.

All loading sequences of requests that have ever been checked are collected in a cache to further accelerate the search. Whenever a sequence is tested, it is first searched in the cache. To speed up this search, for each request a separate table is established keeping the positions of all stored sequences including this request. Thus, a request sequence is searched by examining only the cache positions of its first request. The packing algorithm is only called if the sequence was not found in the cache and the sequence is then inserted in the cache together with the result of the packing test. Multiple checks of same request sequences are avoided by this procedure.

5 Computational experiments

The computational experiments are organized in two parts. In the first part we examine the 1D variant of the hybrid algorithm (denoted by 1D-LNS) using the well-known PDP instances by Li and Lim (2001) with up to 100 requests. In the second part we test mainly the 3D variant of the algorithm by means of 54 new 3L-PDP instances with up to 100 requests and up to 300 boxes.

The packing procedure is coded in the C++ programming language using Visual Studio 2012 Express, while the LNS scheme is implemented using the Java programming language under Eclipse 3.5.2. Preliminary experiments (in which total run times were varied) demonstrated that the impact of the different developing environments is negligible. All the experiments have been conducted on a PC with Intel Core i5-2500K (4.5 GHz, 16 GB RAM).

Afterwards, the new benchmark instances are introduced and the parameter setting is specified before the computational results are presented and analyzed.

5.1 Benchmark instances for 3L-PDP

To provide a sufficiently large set of 3L-PDP benchmark instances with different characteristics we generate the instances as follows:

- 30 instances with 50 requests, 18 instances with 75 and 6 instances with 100 requests are provided. The average number of boxes per request is two for half and three for the other half of the instances.
- Regarding the distribution of pickup and delivery sites of the requests, we distinguish the three variants "Random", "Mixed cluster" and "Pure cluster". In variant "Random" the sites are uniformly distributed in a rectangular section of the plane, while they are clustered in the other variants. In variant "Mixed cluster" individual clusters may contain pickup as well as delivery sites, while only sites of one sort can occur in an individual cluster of variant "Pure clusters". For each instance size, the same number of instances belongs to each distribution variant.
- Loading spaces and boxes are generated similarly to Gendreau et al. (2006). The dimensions of the uniform loading spaces of the vehicles are chosen as L = 60, W = 25 and H = 30 length units. The lengths l_{ik} , widths w_{ik} and heights h_{ik} of the boxes are drawn randomly from the intervals $[0.2 \cdot L, 0.6 \cdot L]$, $[0.2 \cdot W, 0.6 \cdot W]$ and $[0.2 \cdot H, 0.6 \cdot H]$, respectively $(i = 1, ..., n, k = 1, ..., m_i)$. A box is characterized as fragile with the probability 0.25. The percentage a for the minimal supporting area was specified as 0.75.
- The weight capacity of the loading spaces was set to 45,000 weight units (being also the value of volume). The proportion of weight and volume is chosen three to one for the boxes of one third of the requests of an instance while for the boxes of the residual requests identical values are chosen for weights and volumes. Hereby the weight constraint (C4) does not become redundant.
- The maximal number of admitted vehicles v_{max} per instance is determined such that the algorithm can relatively easily find a feasible solution for problem variant 5. Since we expect shorter travel distances for the other problem variants, it should be possible to find feasible solutions for the other problem variants which respect the determined value of v_{max} , too.

The 54 new 3L-PDP instances are overviewed in Table 4; the figures in columns 2–8 are instance numbers. The instances will be provided at the website http://www.mansci.ovgu.de.

Table 4: Overview of the 54 new 3L-PDP benchmark instances.

Number	2 Boxes p	er request o	n average	3 Boxes p	er request o	Total	
of requests	Random	Mixed cluster	Pure cluster	Random	Mixed cluster	Pure cluster	
50	5	5	5	5	5	5	30
75	3	3	3	3	3	3	18
100	1	1	1	1	1	1	6

5.2 Parameter setting

The parameter setting for the experiments is specified in Table 5 and 6. The same parameterization of the routing procedures is used for all problem variants. All parameter values were determined based on limited computational experiments using a trial and error strategy.

Table 5: Parameter setting for the LNS routing procedure.

Parameter	Description	Value
r _{min}	lower bound of no. of removed customers	0.04· <i>n</i>
r _{max}	upper bound of no. of removed customers	0.4· <i>n</i>
W	start temperature control parameter	0.005
С	rate of geometrical cooling	0.9999
$p(Rh_R), p(Rh_S)$	probability of Random / Shaw removal	0.3, 0.4
$p(Rh_W), p(Rh_T)$	probability of Worst / Tour removal	0.1, 0.2
$p(Ih_G)$, $p(Ih_{R2})$, $p(Ih_{R3})$	probability of Greedy / Regret-2 / Regret-3 insert	0.1, 0.6, 0.3
W_{r1} , W_{r2}	weights of relatedness formula for Shaw removal	9, 2

Table 6: Parameter setting for packing procedure.

Parameter	Description	Value
maxApCalls	Max. no. of calls of procedure add_placement	3000
maxBoxRankDiff	Max. tolerated rank difference of boxes	2
maxRefPoints	Max. number of admitted reference points	3

In Table 7 the maximum run time per instance and single run is shown. The computing time depends on the number of requests and the average box number per request. Lower time limits are specified if the new PDP instances are tested by 1D-LNS, i.e. as 1D-PDP instances.

Table 7: Computing time in minutes for experiments with new (3L-)PDP instances

Number of	1D-test	3 Boxes per	
requests	(no packing)	request on avg.	request on avg.
50	1	2	5
75	2	4	10
100	4	8	20

For the 1D-LNS test by means of the instances by Li and Lim (2001) with 50 (100) requests, we allow a computing time of two (five) minutes.

5.3 Computational results for the one-dimensional PDP(TW)

The PDP instances by Li and Lim (2001) are actually PDPTW instances, i.e. the requests have time windows. To perform a comparison with other algorithms using the Li and Lim instances, we had to extend our hybrid algorithm to make it capable of taking time windows into account. Furthermore, most of the existing PDPTW solution procedures do minimize primarily the number of used vehicles (or routes) and the total travel distance is only the second objective criterion. We did adapt our hybrid algorithm also in this regard.

We tested 1D-LNS using the Li and Lim instances with 50 and 100 requests (100 and 200 customers, respectively) and compared the results of 1D-LNS with those of Ropke and Pisinger (2006) and the best known solutions. These were taken from the website Sintef (2015) and from Koning (2011).

Tables 8 and 9 present the best solutions achieved by 1D-LNS and by Ropke and Pisinger (2006) as well as the best known solutions as indicated in the above sources (*nv* is the number of used vehicles, *ttd* is the total travel distance). Best values are in bold; new best solutions are marked by an asterisk (*).

Table 8: Best solutions for Li-Lim-100 instances (50 requests)

					Best known	
Instance	1D	-LNS	•	nd Pisinger	solution	
			-	006)		
	nv	ttd	nv	ttd	nv	ttd
LC101	10	828.94	10	828.94	10	828.94
LC102	10	828.94	10	828.94	10	828.94
LC103	9	1035.35	9	1035.35	9	1035.35
LC104	9	860.01	9	860.01	9	860.01
LC105	10	828.94	10	828.94	10	828.94
LC106	10	828.94	10	828.94	10	828.94
LC107	10	828.94	10	828.94	10	828.94
LC108	10	826.44	10	826.44	10	826.44
LC109	9 3	1000.60	9 3	1000.60	9 3	1000.60
LC201		591.56		591.56		591.56
LC202 LC203	3 3	591.56 591.17	3 3	591.56 591.17	3 3	591.56 585.56
LC203	3	591.17 590.60	3	591.17 590.60	3	590.60
LC204 LC205	3	588.88	3	588.88	3	588.88
LC205	3	588.49	3	588.49	3	588.49
LC207	3	588.29	3	588.29	3	588.29
LC207	3	588.32	3	588.32	3	588.32
LR101	19	1650.80	19	1650.80	19	1650.80
LR102	17	1487.57	17	1487.57	17	1487.57
LR103	13	1292.68	13	1292.68	13	1292.68
LR104	9	1013.39	9	1013.39	9	1013.39
LR105	14	1377.11	14	1377.11	14	1377.11
LR106	12	1252.62	12	1252.62	12	1252.62
LR107	10	1111.31	10	1111.31	10	1111.31
LR108	9	968.97	9	968.97	9	968.97
LR109	11	1208.97	11	1208.96	11	1208.96
LR110	10	1159.35	10	1159.35	10	1159.35
LR111	10	1108.90	10	1108.90	10	1108.90
LR112	9	1003.77	9	1003.77	9	1003.77
LR201	4	1253.23	4	1253.23	4	1253.23
LR202	3	1197.67	3	1197.67	3	1197.67
LR203	3	949.40	3	949.40	3	949.40
LR204	2	849.05	2	849.05	2	849.05
LR205	3	1054.02	3	1054.02	3	1054.02
LR206	3	931.63	3	931.63	3	931.63
LR207	2	903.06	2	903.06	2	903.06
LR208	2	734.85	2	734.85	2	734.85
LR209	3	930.59	3	930.59	3	930.59
LR210	3	964.22	3	964.22	3	964.22
LR211	2	911.52	2	911.52	2	911.52
LRC101	14	1708.80	14	1708.80	14	1708.80
LRC102	12	1558.07	12	1558.07	12	1558.07
LRC103	11	1258.74	11	1258.74	11	1258.74
LRC104	10 12	1128.40 1637.62	10 12	1128.40	10 12	1128.40
LRC105 LRC106	13 11	1637.62	13 11	1637.62 1424.73	13 11	1637.62 1424.73
xLRC106	11	1230.15	11	1230.14	11	1230.14
LC101	10	828.94	10	828.94	10	828.94
LC101 LC102	10	828.94	10	828.94	10	828.94
LC102	9	1035.35	9	1035.35	9	1035.35
LC103	9	860.01	9	860.01	9	860.01
LC104	10	828.94	10	828.94	10	828.94
LC105	10	828.94	10	828.94	10	828.94
LC107	10	828.94	10	828.94	10	828.94
LC107	10	826.44	10	826.44	10	826.44
LC109	9	1000.60	9	1000.60	9	1000.60
20103		1000.00		1000.00		1000.00

For 55 of 56 Li-Lim-100 instances 1D-LNS finds the best known solution and reaches exactly the same results as ALNS by Ropke and Pisinger (2006) for all 56 instances. For the Li-Lim-200 instances 1D-LNS performs slightly worse than ALNS. Both algorithms achieve the minimal known number of vehicles for 59 of 60 instances. The average gap of the total travel distance amounts to 0.24 % for 1D-

LNS and to 0.09 % for ALNS.

For a single instance, the gap is determined as (ttd-best - ttd-best-known) / ttd-best-known (in %) where ttd-best is the best reached travel distance (over ten runs) and ttd-best-known is the best known travel distance for the given instance. Moreover, 1D-LNS achieves new best solutions for ten instances. Here we have to make the restrictive remark that we only claim to achieve (old or new) best solutions with regard to the above mentioned references.

Table 9: Best solution for Li-Lim-200 instances (100 requests)

Table	e 9: Best	solution for		00 instances	(100 requ	iests)
Instance	10	-LNS	Ropke a	nd Pisinger	Best	known
			(2	006)	sol	ution
	nvt	ttd	nv	ttd	nv	ttd
LC1_2_1	20	2704.57	20	2704.57	20	2704.57
LC1 2 2	19	2764.56	19	2764.56	19	2764.56
LC1_2_3	17	3127.78*	17	3128.61	17	3128.61
LC1_2_4	17	2693.41	17	2693.41	17	2693.41
LC1_2_5	20	2702.05	20	2702.05	20	2702.05
LC1_2_6	20	2701.04	20	2701.04	20	2701.04
LC1_2_7	20	2701.04	20	2701.04	20	2701.04
LC1_2_8	20	2689.83	20	2689.83	20	2689.83
LC1 2 9	18	2724.24	18	2724.24	18	2724.24
LC1_2_10	17	2942.13*	17	2943.49	17	2943.49
LC2_2_1	6	1931.44	6	1931.44	6	1931.44
LC2_2_2	6	1881.40	6	1881.40	6	1881.40
LC2_2_3	6	1844.33	6	1844.33	6	1844.33
LC2_2_4	6	1767.82	6	1767.12	6	1767.12
LC2_2_5	6	1891.21	6	1891.21	6	1891.21
LC2_2_6	6	1857.78	6	1857.78	6	1857.78
LC2_2_7	6	1850.13	6	1850.13	6	1850.13
LC2_2_7 LC2_2_8	6	1824.34	6	1824.34	6	1824.34
LC2_2_8 LC2_2_9	6	1854.21	6	1854.21	6	1854.21
LC2_2_9 LC2_2_10	6	1817.45	6	1817.45	6	1817.45
LR1_2_1	20	4819.12	20	4819.12	20	4819.12
			20 17	4621.21		
LR1_2_2	17 15	4621.21 3612.64			17 15	4621.21
LR1_2_3	15 10		15	3612.64	15	3612.64
LR1_2_4	10 16	3031.20*	10	3037.38	10	3037.38
LR1_2_5	16	4760.18	16	4760.18	16	4760.18
LR1_2_6	14	4175.16	14	4178.24	14	4175.16
LR1_2_7	12	3543.56*	12	3550.61	12	3550.61
LR1_2_8	9	2791.67	9	2784.53	9	2784.53
LR1_2_9	14	4343.86*	14	4354.66	14	4354.66
LR1_2_10	11	3695.84*	11	3714.16	11	3714.16
LR2_2_1	5	4073.10	5	4073.10	5	4073.10
LR2_2_2	4	3796.81	4	3796.00	4	3796.00
LR2_2_3	4	3098.36	4	3098.36	4	3098.36
LR2_2_4	3	2500.04	3	2486.14	3	2486.14
LR2_2_5	4	3438.39	4	3438.39	4	3438.39
LR2_2_6	4	3201.54	4	3201.54	4	3201.54
LR2_2_7	3	3152.52	3	3135.05	3	3135.05
LR2_2_8	2	2582.35	2	2555.40	2	2555.40
LR2_2_9	3	4054.50	3	3930.49	3	3930.49
LR2_2_10	3	3286.95*	3	3344.08	3	3323.37
LRC1_2_1	19	3606.06	19	3606.06	19	3606.06
LRC1_2_2	15	3681.07	15	3674.80	15	3671.02
LRC1_2_3	13	3154.92*	13	3178.17	13	3161.75
LRC1_2_4	10	2631.82	10	2631.82	10	2631.82
LRC1_2_5	16	3715.81	16	3715.81	16	3715.81
LRC1_2_6	17	3368.66	17	3368.66	16	3572.16
LRC1_2_7	14	3738.47	14	3668.39	14	3668.39
LRC1_2_8	13	3167.23	13	3174.55	13	3146.70
LRC1_2_9	13	3303.18	13	3226.72	13	3157.34
LRC1_2_10	12	2951.90	12	2951.29	12	2951.29
LRC2_2_1	6	3632.37	6	3605.40	6	3595.18
LRC2_2_2	5	3182.62*	5	3327.18	5	3327.18
LRC2_2_3	4	2914.82*	4	2938.28	4	2938.28
LRC2_2_4	3	3038.16	3	2887.97	3	2887.97
LRC2_2_5	5	2777.23	5	2776.93	5	2776.93
LRC2_2_6	5	2707.96	5	2707.96	5	2707.96
LRC2_2_7	4	3067.91	4	3056.09	4	3044.40
LRC2_2_8	4	2401.17	4	2399.95	4	2399.95
LRC2_2_9	4	2208.72	4	2208.49	4	2208.49
LRC2_2_10	3	2600.41	3	2550.56	3	2550.56

As the results indicate, our LNS implementation reaches nearly the solution quality of the best available methods for the PDPTW. In particular, a high solution quality was achieved although the LNS has been rather simplified compared to the original procedure by Ropke and Pisinger (2006).

5.4 Computational results for the 3L-PDP

The detailed results for the 3L-PDP instances regarding total travel distance (*ttd*) are presented in Table 10. In the leftmost column the instance names are listed. The next column shows the total travel distances for the 1D test for which only the weight constraint (C4), and the routing constraints (C8) and (C9) are considered. In the following eight columns the total travel distances and the gaps are indicated for the 3L-PDP variants 1A, 1B, 2 and 5 (see Table 2). All presented total travel distances are mean values over five runs. The corresponding gaps are calculated as (*ttd* – *ttd*-1D)/*ttd*-1D*100 (%). In the last line of Table 10 the gap values of the 3L-PDP variants are averaged over the 54 instances.

Summarizing the results, we can state that the travel distances increase significantly if the 3L-PDP instances are solved instead of the corresponding 1D-PDP instances. For the problem variants 1A and 1B, the total travel distances grow on average by 11.31% and by 11.66%, respectively, compared to the 1D case. For the problem variants 2 and 5, the mean increase is even higher and amounts to 20.94 and 25.25%, respectively.

In Table 11 the reloading effort for the 3L-PDP variants 1A, 1B and 2 is indicated. Since the reloading effort is zero for problem variant 5, this variant does not occur in Table 11 (cf. Table 2).

The reloading effort needed for a 3L-PDP instance is primarily given as reloading quantity, i.e. as the weight of all boxes that are reloaded. If a box is reloaded, say, three times the weight of the box is counted three times. Thus it may occur that the reloading quantity exceeds the total weight of the boxes.

Table 11 is organized as follows. The first column includes the instance names and the second column shows the total weight of all requests per instance (cargo weight). In the following six columns the reloading quantities for the relevant 3L-PDP variants are given as absolute values (in weight units) and as percentages of the cargo weight. The results per instance are, again, averaged over five runs. In the last line of Table 11 the percentaged reloading quantities are averaged over the 54 instances.

The reloading quantity of problem variant 2, caused by the missing reloading ban, is only moderate and amounts to 15.82% of the cargo weight on average. For problem variants 1A and 1B the mean reloading quantity is much higher (101.23% and 89.83%, respectively), since not only the reloading ban is missing but the RS constraint (C1-u) for unloading sites is not required, either. The difference of 11.40%-points between the subvariants of problem variant 1 is also plausible, since in subvariant 1B the reloading quantity is partially saved by a better loading order of the temporarily unloaded requests.

Table 12 summarizes the results regarding total travel distance and reloading effort. For each 3L-PDP variant, the total travel distance is here given as percentage of the travel distance in the 1D-case while the reloading quantities are again indicated as percentages of the cargo weight. All presented values are averaged over the five runs per instance and over the 54 3L-PDP instances.

The results clearly show that a 3D modeling of pickup and delivery problems leads to a significant increase of the travel distances in the 3D case and is, therefore, generally more realistic. The indicated figures for the 3L-PDP variants correspond very well with the expected differences between those variants regarding travel distances and reloading effort as shown in Table 2. The main result is the clear tradeoff between travel distances and reloading effort indicating that a saving of travel distance has to be "paid" with an additional portion of reloading effort.

Table 10: Results (travel distances) for different variants of 3L-PDP

	1D-Test	Varia		Varia		Varia		Varia	ınt 5
Instance -	ttd	ttd	gap (%)						
50_RAND_2_1	1362.26	1455.02	6.81	1454.24	6.75	1625.45	19.32	1739.10	27.66
50_RAND_2_2	1181.42	1314.65	11.28	1318.04	11.56	1505.18	27.40	1586.44	34.28
50_RAND_2_3	1234.98	1332.90	7.93	1334.59	8.07	1569.91	27.12	1666.28	34.92
50_RAND_2_4	1246.39	1366.41	9.63	1367.16	9.69	1538.08	23.40	1585.81	27.23
50_RAND_2_5	1276.39	1333.79	4.50	1354.64	6.13	1540.72	20.71	1594.02	24.88
50_CLUS_2_1	888.14	987.54	11.19	979.58	10.30	1055.68	18.86	1121.46	26.27
50_CLUS_2_2	852.82	931.02	9.17	927.90	8.80	1036.49	21.54	1109.68	30.12
50_CLUS_2_3	921.30	989.54	7.41	1011.51	9.79	1100.10	19.41	1151.12	24.94
50_CLUS_2_4	1031.28	1121.43	8.74	1117.70	8.38	1218.93	18.20	1275.24	23.66
50_CLUS_2_5	1132.02	1237.05	9.28	1231.75	8.81	1306.87	15.45	1379.22	21.84
50_CPCD_2_1	1102.82	1267.67	14.95	1259.81	14.24	1305.88	18.41	1378.32	24.98
50_CPCD_2_2	1039.63	1186.62	14.14	1168.05	12.35	1242.83	19.54	1260.34	21.23
50_CPCD_2_3	996.64	1135.87	13.97	1140.37	14.42	1196.29	20.03	1234.57	23.87
50_CPCD_2_4	1128.00	1257.23	11.46	1254.35	11.20	1307.38	15.90	1332.65	18.14
50_CPCD_2_5	1237.93	1370.15	10.68	1391.59	12.41	1430.77	15.58	1460.59	17.99
50_RAND_3_1	1359.03	1460.43	7.46	1467.18	7.96	1618.03	19.06	1715.25	26.21
50_RAND_3_2	1184.75	1306.15	10.25	1326.86	11.99	1463.17	23.50	1581.58	33.49
50_RAND_3_3	1251.30	1340.69	7.14	1345.13	7.50	1566.62	25.20	1661.71	32.80
50_RAND_3_4	1266.16	1347.32	6.41	1381.39	9.10	1532.35	21.02	1564.35	23.55
50_RAND_3_5	1281.81	1359.31	6.05	1357.90	5.94	1534.21	19.69	1588.92	23.96
50_CLUS_3_1	889.57	967.53	8.76	983.86	10.60	1007.47	13.25	1050.41	18.08
50_CLUS_3_2	854.41	920.50	7.74	924.67	8.22	1029.19	20.46	1099.70	28.71
50_CLUS_3_3	926.75	989.50	6.77	997.03	7.58	1081.18	16.66	1123.87	21.27
50_CLUS_3_4	1026.55	1103.63	7.51	1091.72	6.35	1204.17	17.30	1252.35	22.00
50_CLUS_3_5	1137.96	1240.91	9.05	1228.89	7.99	1286.80	13.08	1323.39	16.29
50_CPCD_3_1	1097.01	1307.50	19.19	1298.45	18.36	1322.84	20.59	1342.60	22.39
50_CPCD_3_2	1048.17	1204.86	14.95	1222.38	16.62	1239.50	18.25	1245.59	18.83
50_CPCD_3_3	998.97	1149.57	15.08	1140.22	14.14	1211.05	21.23	1252.47	25.38
50_CPCD_3_4	1135.69	1284.56	13.11	1283.16	12.99	1304.17	14.84	1313.58	15.66
50_CPCD_3_5	1237.80	1378.63	11.38	1403.03	13.35	1429.27	15.47	1450.47	17.18
75_RAND_2_1	1701.32	1867.59	9.77	1876.01	10.27	2053.82	20.72	2118.13	24.50
75_RAND_2_2	1562.31	1762.19	12.79	1762.22	12.80	2053.95	31.47	2130.80	36.39
75_RAND_2_3	1653.16	1793.10	8.46	1839.14	11.25	2106.54	27.42	2188.07	32.36
75_CLUS_2_1	1180.71	1315.88	11.45	1315.95	11.45	1390.50	17.77	1469.57	24.46
75_CLUS_2_2	1136.71	1277.16	12.36	1252.09	10.15	1378.23	21.25	1425.73	25.43
75_CLUS_2_3	1163.14	1343.67	15.52	1342.37	15.41	1440.17	23.82	1495.71	28.59
75_CPCD_2_1	1803.87	1995.94	10.65	2012.83	11.58	2177.45	20.71	2237.26	24.03
75_CPCD_2_2	1792.68	2021.17	12.75	2033.39	13.43	2188.77	22.10	2226.24	24.19
75_CPCD_2_3	1879.48	2106.77	12.09	2141.70	13.95	2233.85	18.85	2283.54	21.50
75_RAND_3_1	1698.67	1896.49	11.65	1867.50	9.94	2055.42	21.00	2146.59	26.37
75_RAND_3_2	1562.97	1727.39	10.52	1745.46	11.68	1968.19	25.93	2081.42	33.17
75_RAND_3_3	1654.16	1789.52	8.18	1785.70	7.95	2068.74	25.06	2146.31	29.75
75_CLUS_3_1	1178.62	1321.44	12.12	1323.61	12.30	1417.24	20.25	1455.55	23.50
75_CLUS_3_2	1138.91	1255.64	10.25	1288.53	13.14	1398.08	22.76	1436.75	26.15
75_CLUS_3_3	1173.96	1312.10	11.77	1324.54	12.83	1427.25	21.58	1474.84	25.63
75_CPCD_3_1	1815.60	2058.79	13.39	2114.13	16.44	2173.03	19.69	2253.30	24.11
75_CPCD_3_2	1810.81	2094.31	15.66	2070.63	14.35	2196.79	21.32	2195.44	21.24
75_CPCD_3_3	1883.97	2152.68	14.26	2158.56	14.58	2224.86	18.09	2257.27	19.81
100_RAND_2_1	3086.28	3523.49	14.17	3530.66	14.40	4020.81	30.28	4070.19	31.88
100_CLUS_2_1	3176.76	3683.07	15.94	3687.00	16.06	4027.97	26.80	4193.50	32.01
100_CPCD_2_1	3541.89	4174.77	17.87	4212.94	18.95	4331.93	22.31	4320.29	21.98
100_RAND_3_1	3110.14	3536.58	13.71	3535.65	13.68	3976.68	27.86	4040.47	29.91
100_CLUS_3_1	3206.88	3686.48	14.96	3714.63	15.83	3986.07	24.30	4155.06	29.57
100_CPCD_3_1	3579.25	4250.80	18.76	4142.83	15.75	4256.80	18.93	4258.44	18.98
Average gap			11.31		11.66		20.94		25.25

Table 11: Results (reloading quantities) for different variants of 3L-PDP

SO, RAND_2_1 610544 575886 94.32 496600 81.34 130697 21.4 50_RAND_2_2 578322 669087 115.69 535546 92.60 133158 23.0 50_RAND_2_4 652932 566122 86.70 519652 79.59 59762 9.11 50_RAND_2_5 6698040 6569765 81.62 523570 75.01 146195 20.9 50_CLUS_2_1 1610544 520392 85.23 507746 83.16 90255 50_CLUS_2_1 1610544 520392 85.23 507746 83.16 90255 50_CLUS_2_1 610544 520392 85.33 507746 83.16 90255 50_CLUS_2_3 530415 638657 120.41 53053 100.22 130968 24.6 50_CLUS_2_4 652932 630986 96.64 576149 88.24 138649 21.2 50_CPCD_2_1 610544 543360 89.32 22388 60.51 94053 13.4		Cargo		Variant 1A Variant					
SO_RAND_2_1	Instance	_					reloading quantity		
SO_RAND_2_3			absolute	in %	absolute	in %	absolute	in %	
SO_RAND_2_3					496600	81.34	130697	21.41	
SO_RAND_2_4				115.69				23.02	
SO_RAND_2_5	. – – –		662901	124.98	612078	115.40	129989	24.51	
SO_CLUS_2_1								9.15	
SO_CLUS_2_2								20.94	
SO_CLUS_2_A 652932 630986 96.64 576149 88.24 138649 21.23	. – – –		520392					14.78	
SO_CLUS_2_4 652932 630986 96.64 576149 88.24 138649 21.2: 50_CLUS_2_5 698040 431940 61.88 422388 60.51 94053 13.4* 50_CPCD_2_1 610544 545360 89.32 436470 71.49 41543 6.88 13.2* 50_CPCD_2_2 578322 590201 102.05 465529 80.50 42577 7.3* 50_CPCD_2_3 530415 480357 90.56 416155 7.8.46 44567 8.4.5 50_CPCD_2_4 652932 421828 64.61 419679 64.28 42886 6.5.5 50_CPCD_2_5 698040 413780 59.28 364143 52.17 26928 3.8 50_CPCD_2_5 698040 413780 59.28 364143 52.17 26928 3.8 14665 50_RAND_3_1 611295 495706 81.09 48559 75.01 89826 14.6 50_RAND_3_1 651049 558242 85.35 538405 82.32 40394 6512 50_RAND_3_3 53126 681992								40.54	
SO_CLUS_Z_5 698040 431940 61.88 422388 60.51 94053 13.4°								24.69	
SO_CPCD_2_1								21.23	
SO_CPCD_2_2 578322 590201 102.05 465529 80.50 42577 7.35								13.47	
SO_CPCD_2_3								6.80	
SO_CPCD_2_4								7.36	
SO_CPCD_2_5								8.40	
SO_RAND_3_1								6.57	
50_RAND_3_2 579037 578519 99.91 509699 88.03 152272 26.36 50_RAND_3_4 664049 58242 85.35 538405 82.32 40394 64.15 50_RAND_3_5 699080 515608 73.76 487154 69.68 37135 5.33 50_CLUS_3_1 611295 536957 87.84 495350 81.03 156768 25.61 50_CLUS_3_2 579037 588426 101.62 529809 91.50 105480 18.22 50_CLUS_3_3 531236 571454 107.57 565991 105.54 114692 21.55 50_CLUS_3_4 654049 597921 91.42 550284 84.14 110039 16.83 50_CPCD_3_1 611295 548726 89.76 452438 74.01 27095 4.44 50_CPCD_3_2 579037 530539 91.62 489940 84.61 46584 8.05 50_CPCD_3_2 560409 4828243 65.48 367992 <td></td> <td></td> <td></td> <td></td> <td></td> <td></td> <td></td> <td>3.86</td>								3.86	
50_RAND_3_3 531236 681992 128.38 566385 106.62 156420 29.44 50_RAND_3_5 699080 515608 73.76 487154 69.68 37135 53805 538405 82.32 40394 61.15 50_RAND_3_5 699080 515608 73.76 487154 69.68 37135 53135 50_CLUS_3_1 611295 536957 87.84 495350 81.03 156768 25.65 50_CLUS_3_2 579037 588426 101.62 529809 91.50 105480 18.22 50_CLUS_3_3 531236 571454 107.57 565991 106.44 114692 21.55 50_CLUS_3_4 654049 597921 91.42 550284 84.14 110039 16.83 9.76 452438 74.01 27095 4.43 50_CPCD_3_1 611295 548726 89.76 452438 74.01 27095 4.43 50_CPCD_3_3 531236 486764 91.63 489940 84.61 46584 8.03 50_CPCD_3_3 531236 <td< td=""><td></td><td></td><td></td><td></td><td></td><td></td><td></td><td>14.69</td></td<>								14.69	
50_RAND_3_4 654049 558242 85.35 538405 82.32 40394 6.18 50_RAND_3_5 699080 515608 73.76 487154 69.68 37135 5.3 50_CLUS_3_1 611295 536957 87.84 495350 81.03 156768 25.61 50_CLUS_3_2 579037 588426 101.62 529809 91.50 105480 18.22 50_CLUS_3_3 531236 571454 107.57 565991 106.54 114692 21.53 50_CLUS_3_5 669080 574424 82.17 484857 69.36 67788 9.76 50_CPCD_3_1 611295 548726 89.76 452438 74.01 27095 4.43 50_CPCD_3_2 579037 530539 91.62 489940 84.61 46584 8.0 50_CPCD_3_3 531226 486764 91.63 403069 75.87 57034 10.7 50_CPCD_3_5 699080 419695 60.04 388517								26.30	
SO_RAND5 699080 515608 73.76 487154 69.68 37135 5.35 SO_CLUS_3_1 611295 536957 87.84 495350 81.03 156768 25.61 SO_CLUS_3_2 579037 588426 101.62 529809 91.50 105480 18.23 SO_CLUS_3_3 531236 571454 107.57 565991 106.54 114692 21.55 SO_CLUS_3_4 654049 597921 91.42 550284 84.14 110039 16.83 SO_CPCD_3_1 611295 548726 89.76 452438 74.01 27095 4.43 SO_CPCD_3_1 611295 548726 89.76 452438 74.01 27095 4.43 SO_CPCD_3_2 579037 530539 91.62 489940 84.61 46584 8.0 SO_CPCD_3_3 531236 486764 91.63 403069 75.87 57034 10.7 SO_CPCD_3_5 699080 419695 60.44 388517									
50_CLUS_3_1 611295 536957 87.84 495350 81.03 156768 25.66 50_CLUS_3_2 579037 588426 101.62 529809 91.50 105480 18.22 50_CLUS_3_3 531236 571454 107.57 565991 106.54 114692 21.55 50_CLUS_3_4 654049 597921 91.42 550284 84.14 110039 16.83 50_CLUS_3_5 699080 574424 82.17 484857 69.36 67788 9.76 50_CPCD_3_1 611295 548726 89.76 452438 74.01 27095 4.4 50_CPCD_3_2 579037 530539 91.62 489940 84.61 46584 8.0 50_CPCD_3_4 654049 428243 65.48 367992 56.26 57190 8.7 50_CPCD_3_5 699080 419695 60.04 388517 55.58 55635 7.9 75_RAND_2_1 772435 953654 123.49 764635								6.18	
SO_CLUS_3_2 579037 588426 101.62 529809 91.50 105480 18.22 SO_CLUS_3_3 531236 571454 107.57 565991 106.54 114692 21.51 SO_CLUS_3_5 699080 574424 82.17 484857 69.36 67788 9.76 SO_CPCD_3_1 611295 548726 89.76 452438 74.01 27095 4.43 SO_CPCD_3_2 579037 530539 91.62 489940 84.61 465844 8.01 SO_CPCD_3_3 531236 486764 91.63 403069 75.87 57034 10.7 SO_CPCD_3_4 654049 428243 65.48 367992 56.26 57190 8.7 SO_CPCD_3_5 699080 419695 60.04 388517 55.58 55635 7.96 75_RAND_2_1 772435 953854 123.49 764635 98.99 117721 15.2 75_RAND_2_2 780361 907165 116.25 846517									
50_CLUS_3_3 531236 571454 107.57 565991 106.54 114692 21.59 50_CLUS_3_4 654049 597921 91.42 550284 84.14 110039 16.81 50_CLUS_3_5 699080 574424 82.17 484857 69.36 67788 9.70 50_CPCD_3_1 611295 548726 89.76 452438 74.01 27095 4.42 50_CPCD_3_2 579037 530539 91.62 489940 84.61 46584 8.03 50_CPCD_3_3 531236 486764 91.63 403069 75.87 5034 10.7 50_CPCD_3_5 699080 419695 60.04 388517 55.58 55635 7.9 75_RAND_2_1 772435 953854 123.49 764635 98.99 117721 15.2 75_RAND_2_2 780361 907165 116.25 846517 108.48 146900 18.8 75_CLUS_2_1 772435 836792 108.33 793409									
50_CLUS_3_4 654049 597921 91.42 550284 84.14 110039 16.83 50_CLUS_3_5 699080 574424 82.17 484857 69.36 67788 9.77 50_CPCD_3_1 611295 548726 89.76 452438 74.01 27095 4.45 50_CPCD_3_2 579037 530539 91.62 489940 84.61 46584 8.0 50_CPCD_3_3 531236 486764 91.63 403069 75.87 57034 10.7 50_CPCD_3_5 699080 419695 60.04 388517 55.58 55635 7.9 75_RAND_2_1 772435 953854 123.49 76635 98.99 117721 15.2 75_RAND_2_2 780361 907165 116.25 846517 108.48 146900 18.83 75_CLUS_2_1 772435 836792 108.33 793409 102.72 148422 19.2 75_CLUS_2_1 7780361 842717 107.99 715138									
50_CLUS_3_5 699080 574424 82.17 484857 69.36 67788 9.76 50_CPCD_3_1 611295 548726 89.76 452438 74.01 27095 4.43 50_CPCD_3_2 579037 530539 91.62 489940 84.61 46584 80.93 50_CPCD_3_3 531236 486764 91.63 403069 75.87 57034 10.7 50_CPCD_3_4 654049 428243 65.48 367992 56.26 57190 8.76 50_CPCD_3_5 699080 419695 60.04 388517 55.58 55635 7.96 75_RAND_2_1 772435 953854 123.49 764635 98.99 117721 15.22 75_RAND_2_2 780361 907165 116.25 846517 108.48 146900 18.83 75_RAND_2_3 808203 911155 112.74 851973 105.42 160699 19.81 75_CLUS_2_1 772435 836792 108.33 793409									
50_CPCD_3_1 611295 548726 89.76 452438 74.01 27095 4.43 50_CPCD_3_2 579037 530539 91.62 489940 84.61 46584 8.01 50_CPCD_3_3 531236 486764 91.63 403069 75.87 57034 10.74 50_CPCD_3_4 654049 428243 65.48 367992 56.26 57190 8.7 50_CPCD_3_5 699080 419695 60.04 388517 55.58 55635 7.90 75_RAND_2_1 772435 953854 123.49 764635 98.99 117721 15.22 75_RAND_2_3 808203 911155 116.25 846517 108.48 146900 18.83 75_CLUS_2_1 772435 836792 108.33 793409 102.72 148422 19.22 75_CLUS_2_1 772435 836792 108.33 793409 102.72 148422 19.22 75_CLUS_2_3 808203 856501 105.98 903500 </td <td></td> <td></td> <td></td> <td></td> <td></td> <td></td> <td></td> <td></td>									
50_CPCD_3_2 579037 530539 91.62 489940 84.61 46584 8.05 50_CPCD_3_3 531236 486764 91.63 403069 75.87 57034 10.7 50_CPCD_3_4 654049 428243 65.48 367992 56.26 57190 8.7 50_CPCD_3_5 699080 419695 60.04 388517 55.58 55635 7.90 75_RAND_2_1 772435 953854 123.49 764635 98.99 117721 15.22 75_RAND_2_2 780361 907165 116.25 846517 108.48 146900 18.83 75_RAND_2_3 808203 911155 112.74 851973 105.42 160699 19.84 75_CLUS_2_1 772435 836792 108.33 793409 102.72 148422 19.22 75_CLUS_2_1 772435 836792 108.33 793409 102.72 148422 19.22 75_CLUS_2_3 808203 856501 105.98 90350									
50_CPCD_3_3 531236 486764 91.63 403069 75.87 57034 10.74 50_CPCD_3_4 654049 428243 65.48 367992 56.26 57190 8.75 50_CPCD_3_5 699080 419695 60.04 388517 55.58 55635 7.90 75_RAND_2_1 772435 953854 123.49 764635 98.99 117721 15.24 75_RAND_2_2 780361 907165 116.25 846517 108.48 146900 18.83 75_RAND_2_3 808203 911155 112.74 851973 105.42 160699 19.88 75_CLUS_2_1 772435 836792 108.33 793409 102.72 148422 19.22 75_CLUS_2_2 780361 842717 107.99 715138 91.64 100917 12.93 75_CLUS_2_3 808203 856501 105.98 903500 111.79 163504 20.23 75_CPCD_2_1 772435 843669 109.14									
50_CPCD_3_4 654049 428243 65.48 367992 56.26 57190 8.74 50_CPCD_3_5 699080 419695 60.04 388517 55.58 55635 7.96 75_RAND_2_1 772435 953854 123.49 764635 98.99 117721 15.2 75_RAND_2_2 780361 907165 116.25 846517 108.48 146900 18.83 75_RAND_2_3 808203 911155 112.74 851973 105.42 160699 19.84 75_CLUS_2_1 772435 836792 108.33 793409 102.72 148422 19.22 75_CLUS_2_2 780361 842717 107.99 715138 91.64 100917 12.93 75_CLUS_2_3 808203 856501 105.98 903500 111.79 163504 20.22 75_CPCD_2_1 772435 843069 109.14 773819 100.18 90743 11.79 75_CPCD_2_3 808203 772778 95.62	. – – –								
50_CPCD_3_5 699080 419695 60.04 388517 55.58 55635 7.96 75_RAND_2_1 772435 953854 123.49 764635 98.99 117721 15.26 75_RAND_2_2 780361 907165 116.25 846517 108.48 146900 18.83 75_RAND_2_3 808203 911155 112.74 851973 105.42 160699 19.83 75_CLUS_2_1 772435 836792 108.33 793409 102.72 148422 19.22 75_CLUS_2_2 780361 842717 107.99 715138 91.64 100917 12.93 75_CLUS_2_3 808203 856501 105.98 903500 111.79 163504 20.23 75_CPCD_2_1 772435 843069 109.14 773819 100.18 90743 11.79 75_CPCD_2_2 780361 829112 106.25 657545 84.26 133752 17.14 75_CPCD_2_3 808203 772778 95.62									
75_RAND_2_1 772435 953854 123.49 764635 98.99 117721 15.24 75_RAND_2_2 780361 907165 116.25 846517 108.48 146900 18.83 75_RAND_2_3 808203 911155 112.74 851973 105.42 160699 19.81 75_CLUS_2_1 772435 836792 108.33 793409 102.72 148422 19.22 75_CLUS_2_2 780361 842717 107.99 715138 91.64 100917 12.93 75_CLUS_2_3 808203 856501 105.98 903500 111.79 163504 20.23 75_CPCD_2_1 772435 843069 109.14 773819 100.18 90743 11.73 75_CPCD_2_2 780361 829112 106.25 657545 84.26 133752 17.14 75_CPCD_2_3 808203 772778 95.62 760018 94.04 68174 8.44 75_RAND_3_1 774140 875228 113.06									
75_RAND_2_2 780361 907165 116.25 846517 108.48 146900 18.83 75_RAND_2_3 808203 911155 112.74 851973 105.42 160699 19.83 75_CLUS_2_1 772435 836792 108.33 793409 102.72 148422 19.23 75_CLUS_2_2 780361 842717 107.99 715138 91.64 100917 12.93 75_CPCD_2_1 772435 843069 109.14 773819 100.18 90743 11.73 75_CPCD_2_1 772435 843069 109.14 773819 100.18 90743 11.73 75_CPCD_2_2 780361 829112 106.25 657545 84.26 133752 17.14 75_CPCD_2_3 808203 772778 95.62 760018 94.04 68174 8.4 75_RAND_3_1 774140 875228 113.06 772509 99.79 128220 16.51 75_RAND_3_3 810106 1005567 124.13	. – – –								
75_RAND_2_3 808203 911155 112.74 851973 105.42 160699 19.88 75_CLUS_2_1 772435 836792 108.33 793409 102.72 148422 19.22 75_CLUS_2_2 780361 842717 107.99 715138 91.64 100917 12.93 75_CLUS_2_3 808203 856501 105.98 903500 111.79 163504 20.23 75_CPCD_2_1 772435 843069 109.14 773819 100.18 90743 11.73 75_CPCD_2_2 780361 829112 106.25 657545 84.26 133752 17.14 75_CPCD_2_3 808203 772778 95.62 760018 94.04 68174 8.4 75_RAND_3_1 774140 875228 113.06 772509 99.79 128220 16.56 75_RAND_3_3 810106 1005567 124.13 874698 107.97 160055 19.76 75_CLUS_3_1 774140 983038 126.98									
75_CLUS_2_1 772435 836792 108.33 793409 102.72 148422 19.23 75_CLUS_2_2 780361 842717 107.99 715138 91.64 100917 12.93 75_CLUS_2_3 808203 856501 105.98 903500 111.79 163504 20.23 75_CPCD_2_1 772435 843069 109.14 773819 100.18 90743 11.79 75_CPCD_2_2 780361 829112 106.25 657545 84.26 133752 17.14 75_CPCD_2_3 808203 772778 95.62 760018 94.04 68174 8.44 75_RAND_3_1 774140 875228 113.06 772509 99.79 128220 16.56 75_RAND_3_2 782381 983657 125.73 808558 103.35 196943 25.17 75_CLUS_3_1 774140 983038 126.98 845074 109.16 146674 18.99 75_CLUS_3_1 774140 983038 114.87	. – – –								
75_CLUS_2_2 780361 842717 107.99 715138 91.64 100917 12.93 75_CLUS_2_3 808203 856501 105.98 903500 111.79 163504 20.23 75_CPCD_2_1 772435 843069 109.14 773819 100.18 90743 11.73 75_CPCD_2_2 780361 829112 106.25 657545 84.26 133752 17.14 75_CPCD_2_3 808203 772778 95.62 760018 94.04 68174 8.44 75_RAND_3_1 774140 875228 113.06 772509 99.79 128220 16.56 75_RAND_3_2 782381 983657 125.73 808558 103.35 196943 25.17 75_CLUS_3_1 774140 983038 126.98 845074 109.16 146674 18.99 75_CLUS_3_2 782381 874307 111.75 793207 101.38 229418 29.33 75_CLUS_3_3 810106 930583 114.87									
75_CLUS_2_3 808203 856501 105.98 903500 111.79 163504 20.23 75_CPCD_2_1 772435 843069 109.14 773819 100.18 90743 11.73 75_CPCD_2_2 780361 829112 106.25 657545 84.26 133752 17.14 75_CPCD_2_3 808203 772778 95.62 760018 94.04 68174 8.44 75_RAND_3_1 774140 875228 113.06 772509 99.79 128220 16.56 75_RAND_3_2 782381 983657 125.73 808558 103.35 196943 25.17 75_RAND_3_3 810106 1005567 124.13 874698 107.97 160055 19.76 75_CLUS_3_1 774140 983038 126.98 845074 109.16 146674 18.99 75_CLUS_3_3 810106 930583 114.87 887598 109.57 115878 14.30 75_CPCD_3_1 774140 916437 118.38	. – – –								
75_CPCD_2_1 772435 843069 109.14 773819 100.18 90743 11.75 75_CPCD_2_2 780361 829112 106.25 657545 84.26 133752 17.14 75_CPCD_2_3 808203 772778 95.62 760018 94.04 68174 8.44 75_RAND_3_1 774140 875228 113.06 772509 99.79 128220 16.56 75_RAND_3_2 782381 983657 125.73 808558 103.35 196943 25.17 75_RAND_3_3 810106 1005567 124.13 874698 107.97 160055 19.76 75_CLUS_3_1 774140 983038 126.98 845074 109.16 146674 18.99 75_CLUS_3_2 782381 874307 111.75 793207 101.38 229418 29.33 75_CLUS_3_3 810106 930583 114.87 887598 109.57 115878 14.36 75_CPCD_3_1 774140 916437 118.38									
75_CPCD_2_2 780361 829112 106.25 657545 84.26 133752 17.14 75_CPCD_2_3 808203 772778 95.62 760018 94.04 68174 8.44 75_RAND_3_1 774140 875228 113.06 772509 99.79 128220 16.56 75_RAND_3_2 782381 983657 125.73 808558 103.35 196943 25.17 75_RAND_3_3 810106 1005567 124.13 874698 107.97 160055 19.76 75_CLUS_3_1 774140 983038 126.98 845074 109.16 146674 18.99 75_CLUS_3_2 782381 874307 111.75 793207 101.38 229418 29.33 75_CLUS_3_3 810106 930583 114.87 887598 109.57 115878 14.30 75_CPCD_3_1 774140 916437 118.38 754219 97.43 132773 17.19 75_CPCD_3_2 782381 842012 107.62									
75_CPCD_2_3 808203 772778 95.62 760018 94.04 68174 8.44 75_RAND_3_1 774140 875228 113.06 772509 99.79 128220 16.56 75_RAND_3_2 782381 983657 125.73 808558 103.35 196943 25.17 75_RAND_3_3 810106 1005567 124.13 874698 107.97 160055 19.76 75_CLUS_3_1 774140 983038 126.98 845074 109.16 146674 18.99 75_CLUS_3_2 782381 874307 111.75 793207 101.38 229418 29.32 75_CLUS_3_3 810106 930583 114.87 887598 109.57 115878 14.30 75_CPCD_3_1 774140 916437 118.38 754219 97.43 132773 17.11 75_CPCD_3_2 782381 842012 107.62 735611 94.02 157132 20.03 75_CPCD_3_3 810106 822820 101.57	. – – –								
75_RAND_3_1 774140 875228 113.06 772509 99.79 128220 16.56 75_RAND_3_2 782381 983657 125.73 808558 103.35 196943 25.17 75_RAND_3_3 810106 1005567 124.13 874698 107.97 160055 19.76 75_CLUS_3_1 774140 983038 126.98 845074 109.16 146674 18.99 75_CLUS_3_2 782381 874307 111.75 793207 101.38 229418 29.33 75_CLUS_3_3 810106 930583 114.87 887598 109.57 115878 14.30 75_CPCD_3_1 774140 916437 118.38 754219 97.43 132773 17.11 75_CPCD_3_2 782381 842012 107.62 735611 94.02 157132 20.03 75_CPCD_3_3 810106 822820 101.57 699974 86.41 40983 5.06 100_RAND_2_1 1072407 1408169 131.31								8.44	
75_RAND_3_2 782381 983657 125.73 808558 103.35 196943 25.17 75_RAND_3_3 810106 1005567 124.13 874698 107.97 160055 19.76 75_CLUS_3_1 774140 983038 126.98 845074 109.16 146674 18.99 75_CLUS_3_2 782381 874307 111.75 793207 101.38 229418 29.33 75_CLUS_3_3 810106 930583 114.87 887598 109.57 115878 14.30 75_CPCD_3_1 774140 916437 118.38 754219 97.43 132773 17.11 75_CPCD_3_2 782381 842012 107.62 735611 94.02 157132 20.00 75_CPCD_3_3 810106 822820 101.57 699974 86.41 40983 5.00 100_RAND_2_1 1072407 1408169 131.31 1319035 123.00 136278 12.73 100_CPCD_2_1 1072407 1316780 122.79 </td <td>. – – –</td> <td></td> <td></td> <td></td> <td></td> <td></td> <td></td> <td></td>	. – – –								
75_RAND_3_3 810106 1005567 124.13 874698 107.97 160055 19.76 75_CLUS_3_1 774140 983038 126.98 845074 109.16 146674 18.99 75_CLUS_3_2 782381 874307 111.75 793207 101.38 229418 29.33 75_CLUS_3_3 810106 930583 114.87 887598 109.57 115878 14.30 75_CPCD_3_1 774140 916437 118.38 754219 97.43 132773 17.11 75_CPCD_3_2 782381 842012 107.62 735611 94.02 157132 20.00 75_CPCD_3_3 810106 822820 101.57 699974 86.41 40983 5.00 100_RAND_2_1 1072407 1408169 131.31 1319035 123.00 136278 12.73 100_CLUS_2_1 1072407 1316780 122.79 1124825 104.89 157942 14.73 100_RAND_3_1 1074809 1404231 130.								25.17	
75_CLUS_3_1 774140 983038 126.98 845074 109.16 146674 18.99 75_CLUS_3_2 782381 874307 111.75 793207 101.38 229418 29.33 75_CLUS_3_3 810106 930583 114.87 887598 109.57 115878 14.30 75_CPCD_3_1 774140 916437 118.38 754219 97.43 132773 17.19 75_CPCD_3_2 782381 842012 107.62 735611 94.02 157132 20.08 75_CPCD_3_3 810106 822820 101.57 699974 86.41 40983 5.06 100_RAND_2_1 1072407 1408169 131.31 1319035 123.00 136278 12.73 100_CLUS_2_1 1072407 1316780 122.79 1124825 104.89 157942 14.73 100_RAND_3_1 1074809 1404231 130.65 1215821 113.12 161874 15.06 100_CLUS_3_1 1074809 1407984 1								19.76	
75_CLUS_3_2 782381 874307 111.75 793207 101.38 229418 29.33 75_CLUS_3_3 810106 930583 114.87 887598 109.57 115878 14.36 75_CPCD_3_1 774140 916437 118.38 754219 97.43 132773 17.19 75_CPCD_3_2 782381 842012 107.62 735611 94.02 157132 20.08 75_CPCD_3_3 810106 822820 101.57 699974 86.41 40983 5.06 100_RAND_2_1 1072407 1408169 131.31 1319035 123.00 136278 12.73 100_CLUS_2_1 1072407 1316780 122.79 1124825 104.89 157942 14.73 100_CPCD_2_1 1072407 1132356 105.59 980534 91.43 151785 14.19 100_RAND_3_1 1074809 1404231 130.65 1215821 113.12 161874 15.00 100_CLUS_3_1 1074809 1407984 <td< td=""><td></td><td></td><td></td><td></td><td></td><td></td><td></td><td>18.95</td></td<>								18.95	
75_CLUS_3_3 810106 930583 114.87 887598 109.57 115878 14.36 75_CPCD_3_1 774140 916437 118.38 754219 97.43 132773 17.19 75_CPCD_3_2 782381 842012 107.62 735611 94.02 157132 20.08 75_CPCD_3_3 810106 822820 101.57 699974 86.41 40983 5.06 100_RAND_2_1 1072407 1408169 131.31 1319035 123.00 136278 12.79 100_CLUS_2_1 1072407 1316780 122.79 1124825 104.89 157942 14.73 100_CPCD_2_1 1072407 1132356 105.59 980534 91.43 151785 14.19 100_RAND_3_1 1074809 1404231 130.65 1215821 113.12 161874 15.06 100_CLUS_3_1 1074809 1407984 131.00 1183947 110.15 181252 16.86								29.32	
75_CPCD_3_1 774140 916437 118.38 754219 97.43 132773 17.19 75_CPCD_3_2 782381 842012 107.62 735611 94.02 157132 20.08 75_CPCD_3_3 810106 822820 101.57 699974 86.41 40983 5.00 100_RAND_2_1 1072407 1408169 131.31 1319035 123.00 136278 12.79 100_CLUS_2_1 1072407 1316780 122.79 1124825 104.89 157942 14.79 100_CPCD_2_1 1072407 1132356 105.59 980534 91.43 151785 14.19 100_RAND_3_1 1074809 1404231 130.65 1215821 113.12 161874 15.00 100_CLUS_3_1 1074809 1407984 131.00 1183947 110.15 181252 16.80								14.30	
75_CPCD_3_2 782381 842012 107.62 735611 94.02 157132 20.00 75_CPCD_3_3 810106 822820 101.57 699974 86.41 40983 5.00 100_RAND_2_1 1072407 1408169 131.31 1319035 123.00 136278 12.73 100_CLUS_2_1 1072407 1316780 122.79 1124825 104.89 157942 14.73 100_CPCD_2_1 1072407 1132356 105.59 980534 91.43 151785 14.19 100_RAND_3_1 1074809 1404231 130.65 1215821 113.12 161874 15.00 100_CLUS_3_1 1074809 1407984 131.00 1183947 110.15 181252 16.80								17.15	
75_CPCD_3_3 810106 822820 101.57 699974 86.41 40983 5.00 100_RAND_2_1 1072407 1408169 131.31 1319035 123.00 136278 12.73 100_CLUS_2_1 1072407 1316780 122.79 1124825 104.89 157942 14.73 100_CPCD_2_1 1072407 1132356 105.59 980534 91.43 151785 14.19 100_RAND_3_1 1074809 1404231 130.65 1215821 113.12 161874 15.00 100_CLUS_3_1 1074809 1407984 131.00 1183947 110.15 181252 16.80								20.08	
100_RAND_2_1 1072407 1408169 131.31 1319035 123.00 136278 12.75 100_CLUS_2_1 1072407 1316780 122.79 1124825 104.89 157942 14.75 100_CPCD_2_1 1072407 1132356 105.59 980534 91.43 151785 14.15 100_RAND_3_1 1074809 1404231 130.65 1215821 113.12 161874 15.00 100_CLUS_3_1 1074809 1407984 131.00 1183947 110.15 181252 16.80								5.06	
100_CLUS_2_1 1072407 1316780 122.79 1124825 104.89 157942 14.73 100_CPCD_2_1 1072407 1132356 105.59 980534 91.43 151785 14.15 100_RAND_3_1 1074809 1404231 130.65 1215821 113.12 161874 15.00 100_CLUS_3_1 1074809 1407984 131.00 1183947 110.15 181252 16.80	. – – –							12.71	
100_CPCD_2_1 1072407 1132356 105.59 980534 91.43 151785 14.15 100_RAND_3_1 1074809 1404231 130.65 1215821 113.12 161874 15.06 100_CLUS_3_1 1074809 1407984 131.00 1183947 110.15 181252 16.86								14.73	
100_RAND_3_1 1074809 1404231 130.65 1215821 113.12 161874 15.00 100_CLUS_3_1 1074809 1407984 131.00 1183947 110.15 181252 16.80	. – – –							14.15	
100_CLUS_3_1 1074809 1407984 131.00 1183947 110.15 181252 16.80	. – – –							15.06	
								16.86	
ן 100_CPCD_3_1 1074809 1145181 106.55 936335 87.12 107328 9.99	100_CPCD_3_1	1074809	1145181	106.55	936335	87.12	107328	9.99	
								15.82	

Table 12: Tradeoff between total travel distance and reloading quantity

3L-PDP variant	Total travel distance average in %	Reloading quantity average in %
1A	111.31	101.23
1B	111.66	89.83
2	120.94	15.82
5	125.25	0.00

6 Conclusions and future work

In this paper, the vehicle routing problem with pickup and delivery (PDP) has been extended to an integrated vehicle routing and loading problem with 3D rectangular items to be transported in homogeneous vehicles with a rectangular 3D loading space (3L-PDP). In the problem formulation, we focused on the question under which conditions any reloading effort, i.e. any movement of boxes *after* loading and *before* unloading, can be avoided. It turned out that the RS constraint for loading and unloading sites is not sufficient. Instead, we require either a new packing constraint, termed reloading ban, or a new routing constraint, called independent partial routes condition, to exclude any reloading effort. Eventually, a spectrum of five 3L-PDP variants was introduced that allow for different portions of reloading effort and reciprocal savings of travel distance.

A hybrid algorithm was then proposed to tackle three of the five 3L-PDP variants. It is composed of the adapted large neighborhood search algorithm by Ropke and Pisinger (2006) for the 1D-PDP and the tree search algorithm for packing boxes by Bortfeldt (2012). We tested the algorithm with the 1D-PDPTW instances with 50 and 100 requests by Li and Lim (2001) and found that it is on a par with the best PDP(TW) solution methods available. For testing the hybrid 3L-PDP algorithm 54 3L-PDP instances with up to 100 requests and up to 300 boxes were introduced. The results for the three 3L-PDP variants are plausible in that there is a clear tradeoff between travel distance and reloading effort.

In our future research, we will deal with the residual 3L-PDP variants defined here and including the reloading ban, a packing constraint to preclude any reloading effort. In these problem variants, we can expect even better travel distances given the same assumptions in terms of reloading effort.

References

Baldacci, R; Bartolini, E; Mingozzi, A (2011): An Exact Algorithm for the Pickup and Delivery Problem with Time Windows. *Operations Research*, 59(2):414-426.

Bartók, T; Imre, C (2011): Pickup and Delivery Vehicle Routing with Multidimensional Loading Constraints. *Acta Cybernetica*, 20, 17-33.

Bent, R; van Hentenryck, P (2006): A two-stage hybrid algorithm for pickup and delivery vehicle routing problems with time windows. *Computers & Operations Research*, 33:875-893.

Berbeglia, G; Cordeau, JF; Gribkovskaia, I; Laporte, G (2007): Static pickup and delivery problems: A classification scheme and survey. *Top*, 15:1-31.

Bortfeldt, A (2012): A Hybrid Algorithm for the Capacitated Vehicle Routing Problem with Three-Dimensional Loading Constraints. *Computers & Operations Research*, 39:2248-2257.

Bortfeldt, A; Homberger, J (2013): Packing First, Routing Second - a Heuristic for the Vehicle Routing and Loading Problem. *Computers & Operations Research*, 40:873-885.

Bortfeldt, A; Hahn, T; Männel, D; Mönch, L (2015): Hybrid algorithms for the vehicle routing problem with clustered backhauls and 3D loading constraints. *European Journal of Operational Research*, 243:82-96.

Crainic, TG; Perboli, G; Tadei, R (2008): Extreme Point-based Heuristics for Three-dimensional Bin Packing. *INFORMS Journal on Computing*, 20:368-384.

Derigs, U; Döhmer, T (2008): Indirect search for the vehicle routing problem with pickup and delivery and time windows. OR Spectrum, 30:149-165.

Fuellerer, G; Doerner, KF; Hartl, R; Iori, M (2010): Metaheuristics for Vehicle Routing Problems with Three-dimensional Loading Constraints. *European Journal of Operational Research*, 201:751-759.

Gendreau, M; Iori, M; Laporte, G; Martello, S (2006): A Tabu Search Algorithm for a Routing and Container Loading Problem. *Transportation Science*, 40:342-350.

Gendreau, M; Potvin, J Y (2010): Handbook of Metaheuristics, second edition. Springer, New York etc.

Iori, M; Martello, S (2010): Routing Problems with Loading Constraints. *Top*, 18:4-27.

Iori, M; Martello, S (2013): An Annotated Bibliography of Combined Routing and Loading Problems. *Yugoslav Journal of Operations Research*, 23(3):311-326.

Koning, D (2011): Using Column Generation for the Pickup and Delivery Problem with Disturbances. *Technical Report, Department of Computer Science, Utrecht University*.

Lacomme, P; Toussaint, H; Duhamel, C (2013): A GRASP x ELS for the vehicle routing problem with basic three-dimensional loading constraints. *Engineering Applications of Artificial Intelligence*, 26:1795-1810.

Li, H; Lim, A (2001): A metaheuristic for the pickup and delivery problem with time windows. 13th IEEE International Conference on Tools with Artificial Intelligence (ICTAI'01). IEEE Computer Society, Los Alamitos, CA, 333-340.

Lim, H; Lim, A; Rodrigues, B (2002): Solving the pickup and delivery problem with time windows using squeaky wheel optimization with local search. American Conference on Information Systems, AMICS 2002, Dallas, USA.

Lu, Q; Dessouky, MM (2006): A new insertion-based construction heuristic for solving the pickup and delivery problem with time windows. *European Journal of Operational Research*, 175:672-687.

- Malapert, A; Guéret, C; Jussien, N; Langevin, A; Rousseau, LM (2008): Two-dimensional Pickup and Delivery Routing Problem with Loading Constraints. *Proceedings of the First CPAIOR Workshop on Bin Packing and Placement Constraints (BPPC'08)*, Paris, France.
- Moura, A; Oliveira, JF (2009): An Integrated Approach to Vehicle Routing and Container Loading Problems. *Operations Research Spectrum* 31:775-800.
- Nagata, Y; Kobayashi, S (2010): A Memetic Algorithm for the Pickup and Delivery Problem with Time Windows Using Selective Route Exchange Crossover. *Parallel Problem Solving from Nature, PPSN XI*, R. Schaefer et al. (eds.), 536-545, Springer: Berlin.
- Nanry, WP; Barnes, W (2000): Solving the pickup and delivery problem with time windows using reactive tabu search. Transportation Research Part B: Methodological, 34:107-121.
- Pankratz, G (2005): A grouping algorithm for the pickup and delivery problem with time windows. OR Spectrum, 27:21-41.
- Parragh, SN; Doerner, KF; Hartl, RF (2008): A Survey on Pickup and Delivery Problems. Part II: Transportation between pickup and delivery locations. *Journal für Betriebswirtschaft*, 58:81-117.
- Pollaris, H; Braekers, K; Caris, A; Janssens, G; Limbourg, S (2015): Vehicle routing problems with loading constraints: state-of-the-art and future directions. *OR Spectrum*, 37:297-330.
- Ropke, S; Cordeau, JF (2009): Branch and Cut and Price for the Pickup and Delivery Problem with Time Windows. *Transportation Science*, 43(3):267-286.
- Ropke, S; Pisinger, D (2006): An Adaptive Large Neighborhood Search for the Pickup and Delivery Problem with Time Windows. *Transportation Science*, 40:455-472.
- Ruan, Q; Zhang, Z; Miao, L; Shen, H (2013): A Hybrid Approach for the Vehicle Routing Problem with Three-dimensional Loading Constraints. *Computers & Operations Research*, 40:1579-1589.
- Sintef (2015): www.sintef.no/projectweb/top/pdptw/li--lim-benchmark, last visited 01.04.2015
- Tao, Y; Wang, F (2015): An effective tabu search approach with improved loading algorithms for the 3L-CVRP. *Computers & Operations Research*, 55:127-140.
- Tarantilis, CD; Zachariadis, EE; Kiranoudis, CT (2009): A Hybrid Metaheuristic Algorithm for the Integrated Vehicle Routing and Three-dimensional Container-loading Problem. *IEEE Transactions on Intelligent Transportation Systems*, 10:255-271.
- Toth, P; Vigo, D (2014): Vehicle Routing: Problems, Methods, and Applications, second edition. MOS-SIAM series on optimization, Philadelphia.
- Wang, L; Guo, S; Chen, S; Zhu, W; Lim, A (2010): Two Natural Heuristics for 3D Packing with Practical Loading Constraints. *Computer Science*, Vol. 6230, 256-267.
- Wisniewski, M; Ritt, M; Buriol, LS (2011): A Tabu Algorithm for the Capacitated Vehicle Routing Problem with Three-dimensional Loading Constraints. *Anais do XLIII Simpósio Brasileiro de Pesquisa Operacional*. Ubatuba, Brazil, 1502-1511.
- Xu, H; Chen, ZL; Rajagopal, S; Arunapuram, S (2003): Solving a practical pickup and delivery problem. *Transportation Science*, 37:347-364.
- Zachariadis, E; Tarantilis, C; Kiranoudis, C (2012): The pallet-packing vehicle routing problem. *Transportation Science*, 46 (3): 341-358.
- Zhu, W; Qin, H; Lim, A; Wang, L (2012): A two-stage Tabu Search Algorithm with Enhanced Packing Heuristics for the 3L-CVRP and M3L-CVRP. *Computers & Operations Research*, 39:2178-2195.

Otto von Guericke University Magdeburg Faculty of Economics and Management P.O. Box 4120 | 39016 Magdeburg | Germany

Tel.: +49 (0) 3 91/67-1 85 84 Fax: +49 (0) 3 91/67-1 21 20

www.ww.uni-magdeburg.de